

The Thai Bond Market Association Annual Report 2014



CONTENT

| Organization Profile | 2 |
|--|----|
| ThaiBMA's Board of Director 2014 | 4 |
| Audit Committee Report for 2014 | 5 |
| Good Corporate Governance Framework | 6 |
| Thai Bond Market 2014 in Summary | 19 |
| ThaiBMA's Activities 2014 | 26 |
| Thai Bond Market Movement in 2014 | 28 |
| Financial Statement | 32 |

ORGANIZATION PROFILE

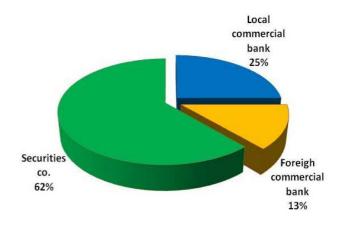
The Thai Bond Market Association (ThaiBMA) is a securities business related association under the Securities and Exchange Commission Act B.E. 2535. Its main purposes are to be a self-regulatory organization (SRO) for a fair and efficient operation of the bond market. ThaiBMA also functions as an information center and pricing agency for the Thai bond market. It takes leading roles on setting market convention, promoting education and market development and provides vehicles for policy dialogue among the industry and other related parties on issues concerning market development.



- To establish regulations for bond trading in Thailand with objectives to ensure market standards and efficiency.
- To encourage fund raising with debt instruments in the primary market and increase liquidity in the secondary market.
- ❖ To be the center of complete and accurate information of debt instruments which serves demand of the stakeholders.
- To promote knowledge of bond investment and develop professionalism of personnel in Thai bond industry.

Membership

The SEC requires that financial institutions having debt securities dealing license be members of ThaiBMA. Membership of ThaiBMA is classified into 3 types; 1) Ordinary member 2) Extraordinary member (open for inter-dealer brokers/IDB) and 3) Associate member (open for dealers who remain inactive i.e trading value less than 100 million baht a month). s of December 2014, ThaiBMA's members consist of 49 ordinary members, 2 extraordinary members and 1 associate member.



Roles and functions

ThaiBMA plays functional roles in four main areas;

1. Self-Regulatory Organization (SRO)

ThaiBMA oversees and monitors the conduct of its members in order to ensure fairness and efficiency in debt securities trading. It is committed to retaining the confidence of its members, regulators and investors. SRO tasks comprise of the following:

- Act as the front line regulator to detect any fraud or unfair trading practices by performing intraday market monitoring and post-trade surveillance.
- Executing onsite and offsite inspection to ensure that members comply with relevant laws and regulations.
- Establish Ethics and Code of Conduct for members and traders.
- Issuing rules and guidelines regarding debt securities trading and good market practice.
- Responsible for bond trader examination and registration and provide them with ongoing education to enhance their professionalism.
- Implement disciplinary actions and enforcement procedure.

2. Bond Information Center and Pricing Agency

Mandated as the sole information center and pricing agency for the bond market, ThaiBMA is an authorized source for Thai bond market data. It disseminates information on both the primary and secondary market through its website www.thaibma.or.th, and www.ibond.thaibma.or.th. The website consists of trading information, bond features, reference yield and relevant market news and regulatory updates. ThaiBMA has also created another website www.thaibond.com aimed to help educate retail investors.

On the role of "Bond Pricing Agency", ThaiBMA provides daily mark-to-market prices for investors. For activelytraded bonds, the mark-to-market prices are based on trading and quotation information. For illiquid debts securities and structured bonds, ThaiBMA developed model yield to be used as fair prices and references for investors.

3. Market Convention and Standard

As trading in the bond market is mainly over-thecounter rather than on an exchange, ThaiBMA serves to enhance standards within the marketplace through extensive consultation with market participants. Example of convention and standards issued by ThaiBMA are as follow:

- Establishment of symbols for bonds and short-term debt securities. The ThaiBMA symbols have been widely recognized and become common standard in the market.
- Standard formula for price / yield calculation for various types of bonds. This helps eliminate

- discrepancies arising from employing different practices and to be in line with the international standards.
- Bond registration standards that meet international practices.

4. Market Development and Education

As part of ThaiBMA's commitment to enhancing market development and professional practice, ThaiBMA has developed and implemented several key information essential for market development as follows:

- Yield Curve and Benchmark Bonds. ThaiBMA provides information to the public on the government bond yield curve and benchmark bonds on a daily basis through website and newspaper.
- Market Education and Promotion. To expand investor understanding of the bond market, ThaiBMA provides extensive seminars and training programs for market participants and the general public. It also produces a comprehensive range of publications for the benefits of those involved in the bond market.
- Financial data innovation. ThaiBMA has initiated financial data innovation such as Bond indices, Zero coupon yield curve, credit spread curve, key rate duration, bond portfolio analysis, Value-at-Risk (VaR) as additional tools for bond investment and portfolio management.

THAIBMA'S BOARD OF DIRECTORS 2014

| | Name | Position | Organization |
|-----|------------------------------------|--|---|
| 1. | Mr. Pisit Leeahtam, Ph.D. | Chairman | The Thai Bond Market Association |
| 2. | Mr. Singha Nikornpun | Vice Chairman , Independent Director | The Thai Bond Market Association |
| 3. | Mr. Sa-ard Theerarojanawong | Executive Vice President | Bangkok Bank Plc. |
| 4. | Mr. Pakhawat Kovithvathanaphong | Chief Executive Officer | Trinity Securities Company Limited |
| 5. | Mr. Sutee Losoponkul | First Executive Vice President | CIMB Thai Public Company Limited |
| 6. | Mr. Thiti Tantikulanan | Capital Market Business Division Head | Kasikorn Bank PLC. |
| 7. | Mr. Prakob Phiencharoen | Head of Institutional Sale | The Hongkong and Shanghai Banking Corp., Ltd. |
| 8. | Mrs. Suchada Sodthibhapkul | Managing Director | KGI Securities (Thailand) Public Company Limited |
| 9. | Mr. Win Phromphaet | Head of Investment | Social Security Office |
| 10. | Mrs. Voravan Tarapoom | Chief Executive officer | BBL Asset Management Co.,Ltd. |
| 11. | Mr. Tada Phutthitada | President | The Thai Bond Market Association |
| | Advisors to the Board of Directors | | |
| 1. | Ms.Vachira Arromdee | Senior director Financial Markets Department | Bank of Thailand |

AUDIT COMMITTEE REPORT FOR 2014

To Member and Stakeholders,

The Audit Committee of the Thai Bond Market Association ("the Association") consisted of 4 members of the Board of Directors as followed; Mr. Sirichai Sakornratanakul (until 21st April, 2014), Mr. Singha Nikornpun (from 8th May, 2014) as Chairman, Mrs. Suchada Sodthibhapkul, Mr. Win Phromphat, and Mr. Thiti Tantikulanan. Ms. Ariya Tiranaprakij, Executive Vice President, Regulation & Surveillance, served as the Committee Secretary,

The Audit Committee was appointed by and accountable to the Board of Directors. The Committee performed its duties as set forth in the Audit Committee Charter.

The Committee met five times in 2014 and the issues discussed and reviewed in the meetings can be summarized as followed:

- Reviewed the annual financial statements for the year 2013 for the submission to the Board of Directors and the Annual General Meeting (AGM);
- Selected of the external auditor for the year 2014 and considered the fee for the submission to the Board of Directors and the Annual General Meeting (AGM);
- Reviewed and approved the 2014 internal audit plan undertaken by Deloitte Touche Tohmatsu Jaiyos Company Limited as outsourced internal audit. The Audit Committee also reviewed the audit results and provided recommendations for more efficient operations and proper control system;

- Reviewed the interim financial audit results by Dharmniti Auditing Company Limited;
- Reviewed and approved the policies and plans of the risk management for the year 2014. The Audit Committee also followed up quarterly on the progress and results of the risk management activities and provided recommendations for effective risk management procedure.

Based on information provided by the management, the Committee is confident that the Association's internal control and risk management are adequate and proper.

The Committee has exercised independent discretion and expressed its opinions in the best interest of the Association.

The Committee also provided necessary advice and recommendations so that the Association followed good corporate governance practices. This will certainly lay a strong foundation for the Association to achieve stable and sustainable growth and earn recognition and trust from members and stakeholders, in line with the spirit of the SRO, as well as the Information Center of the Thai bond market.

(Mr. Singha Nikornpun)

Chairman of the Audit Committee

January 13, 2015

GOOD CORPORATE GOVERNANCE FRAMEWORK

The Thai Bond Market Association (ThaiBMA) realizes the importance of adherence to the good corporate governance principles. It is fully confident that good corporate governance is an essential factor that promotes the efficiency and effectiveness of the Association's operations in achieving its goal and mission, and lays a foundation for the organization to attain solid and sustained growth by pursuing its operations with strong ethical standards and compliance with relevant laws and regulations. Moreover, good corporate governance also enhances the creditability and trustworthiness of the Association among stakeholders.

Chapter 1 Corporate Governance Policy

The Board of Directors of the ThaiBMA has set forth good corporate governance policy which is in line with the vision and mission of the Association. The policy covers principles of good corporate governance including the Structure and Responsibilities of the Board of Directors, the Roles and Responsibilities of the ThaiBMA, Risk Management and Internal Control, Relationships with Stakeholders, Business Ethics, and Prevention of Conflicts of Interest.

The ThaiBMA has publicly disclosed the corporate governance principles to its stakeholders. The principle has also been communicated to all directors, executives and staffs to ensure understanding and compliance. Proper oversight and monitoring activities have been undertaken to ensure compliance with the policy. The policy has been reviewed and adapted from time to time in order to cope with the everchanging environment.

Chapter 2 The Board of Directors and Committees

1. The Board of Directors of the ThaiBMA

According to the ThaiBMA's Articles of Association, the structure and composition of the Board of Directors are as follows:

(1) Structure of the Board of Directors

The Board of Directors shall comprise a maximum of 11 members. This includes a Managing Director who is a director by position and the other directors who are elected by the ordinary and extraordinary members of the ThaiBMA as representatives of members and stakeholders in the Thai bond market in conformation with the role of the ThaiBMA as a Self Regulatory Organization (SRO). At least three out of the eleven members of the Board of directors must be independent directors who are not executive directors, managing directors, persons who have authorities in the management, staff, or employees of the ordinary and extra-ordinary members; or major shareholders of these members. The independent directors shall be in office for a term of 3 years.

Roles and Responsibilities of the Board of Directors

The Board of Directors has the responsibilities to set out policies and strategies of the ThaiBMA in accordance with the Association's objectives, Articles of Association, and the resolution of the General Meeting of Members; to supervise the President and executives of the Association to ensure compliance with the Board of Directors' policy guidelines; to determine and approve the rules, regulations, notifications, orders, as well as the Code of Conduct of the Association; to consider the acceptance or revocation of membership; to consider punishment of members or related persons who violate the rules, regulations, notifications, orders, as well as the Code of Conduct of the Association; and to consider the appointments of committees and advisors of the Association.

(2) Board Meetings and Meeting Quorum

The ThaiBMA officially arranges the Board meetings once a month with a pre-set schedule throughout the year. The Board of Directors may also hold special

meetings occasionally as it deems appropriate. The ThaiBMA shall arrange to send a meeting notices, agenda, and related documents to each Board member at least 7 days in advance in order to allow sufficient time for each director to study the matters prior to the meeting. In case of emergency, the related documents may be sent less than 7 days in advance of the meeting.

All directors are able to express their opinions openly and liberally. Each item of agenda and resolution are recorded in writing and minutes of the meetings which have been endorsed by the Board of Directors are maintained at the Association for examination by directors and related parties.

2. The Audit Committee

The ThaiBMA strictly adheres to good corporate governance practices and has accordingly appointed an Audit Committee to monitor and supervise the operations of the Management to ensure that the Association is operated in accordance with rules and code of ethics under an efficient and effective internal control system. The Audit Committee shall consist of at least 3 independent directors and has a 3-year term of office.

(1) Roles, Duties and Responsibilities

The Audit Committee has the tasks and responsibilities to review the financial statements of the Association to ascertain that the statements are accurate and disclose sufficient information; to review the Association's operation to ensure that there are appropriate internal control and audit systems; as well as to review policies related to financial management, risk management, and the compliance with business ethics of the Association's executives and staffs. The Audit Committee also joins the Association's executives in the review of material reports required by law for public disclosure and prepare the Audit Committee's report containing opinions about the accuracy, completeness, and reliability of the annual financial statements; the adequacy of internal control system; the appointment of external auditor; the compliance with related laws and regulations; as well as the opinion pertaining to any reports that should be

disclosed to the members under the scope of responsibilities assigned by the Board of Directors.

(2) Meeting of the Audit Committee

During each Audit Committee's meeting, the agenda is set in advance and related documents are circulated to members of the Audit Committee and other participants at least 7 days in advance to allow sufficient time to study the matters or request for supporting information. The agenda shall include the review of financial statements and related financial reports, review of the adequacy of internal control and internal audit systems, review and approval of the annual audit plan to which the risk-based methodology is applied, jointly review with the internal auditors on the problems or constraints arising during the internal audit process, jointly review with the external auditors on the problems and constraints arising from the audit of the Association's financial statements, and review of the operations of the ThaiBMA in accordance with relevant laws, and other activities assigned by the Board of Directors.

The Audit Committee's meetings are normally held at least once a quarter. The Chairman of the Audit Committee may call a special meeting upon request of the members of the committee, the external auditors, or the Chairman of the Board of Directors to jointly consider essential matters.

Chapter 3 Committees

The ThaiBMA has appointed a number of committees to consider and provide recommendations on the Association's operations as assigned by the Board of Directors. The Committees appointed are as follows:

1. <u>Market Practice Committee</u>; to consider and provide recommendation on standard of practices in the bond market in various aspects in order for the market to be efficient, appropriate and be on par with international standard, including advice and suggest a guideline for determination of fair price of debt instrument. The Committee shall consist of representatives of Members, Board, the SEC, Bank of Thailand, Federation of Accounting Professions, The Association of Investment Management Companies,

Mutual Fund Supervisors, Managing Director, and honorary committees from various sectors;

- 2. <u>Market Regulation Committee</u>; to consider and provide recommendation to establish and expand the roles of the Association as Self Regulatory Organization, as well as recommending ways to promote ethics and standard of good practice of the bond market and traders. The Committee shall consist of representatives of Members, Board, the SEC, Bank of Thailand, Federation of Accounting Professions, The Association of Investment Management Companies, and honorary committees from various sectors;
- 3. <u>Market Information Committee</u>; to consider and recommend ways to promote and expand the roles of the Association as the information center for debt instruments and to promote efficiency in bond information management to be able to cope with the needs of the market participants. The Committee shall consist of Members, the Board, the SEC, Bank of Thailand, CRA, the Association of Investment Management Companies, and honorary committees from various sectors;
- 4. <u>Investment Committee</u>; to determine a policy, to provide recommendation on a guideline of investment management for the Association, to evaluate a performance of private fund manager for the Association, and to consider modifying rules and regulations relating to investment of the Association. The Committee shall consist of 3 Board members and Managing Director;
- 5. <u>Disciplinary Committee and Appeal Committee</u>; The Disciplinary Committee shall have the responsibility to consider the charge and mete out punishment to the Members and bond traders who commit or take part in the breach of rules and regulations of the Association. The Committee shall consist of 5 members consisting of 2 Directors representing the Association and at least 3 members from non-member companies comprising of one expert in securities business and one expert in law.

The Appeal Committee shall have the responsibility to consider appeal procedure and consider any other issue exceeding to the power of the Disciplinary Committee. The Committee shall consist of 5 persons consisting of one Board member and at least 3 qualified professionals who shall not be representatives from the Member companies. The qualified professionals shall each be law, finance, accounting and securities business expert and shall be approved by the SEC;

6. <u>The Nominating and Remuneration</u>
<u>Committee</u>; to consider and provide recommendations on the compensation policy and the remuneration for the Board of Directors, committees, and Managing Director in order to align with the performance of the Association and market situation. This includes advices on human resources management policy of the Association. The Committee shall consist of at least 3 Board members.

<u>Chapter 4</u> Selection and Remunerations of the Committees

The selection and screening of members of the Board of Directors and top management as well as the selection and appointment of members of the committees and the President of the ThaiBMA shall be in accordance with the resolution of the Board of Directors. In addition, the Board has the tasks to review the remuneration structure of top management as well as to consider and provide recommendations or opinions pertaining to the policy of remunerations and other benefits of the Association. The remunerations for members of the Board of Directors, the Audit Committee and Committees as follows:

1. Remunerations for the Board of Directors

The remuneration for the Board of Directors is in accordance with the resolutions of the annual ordinary meeting of the members. The monthly remunerations for the Chairman of the Board and members of the Board are set at Baht 50,000 and Baht 10,000, respectively. In addition, both the Chairman of the Board and each member of the Board are entitled to an attendance fee of Baht 10,000 per meeting.

2. Remunerations for the Audit Committee

According to the resolution of the Board of Directors, the remunerations to the Audit Committee shall only

be in the form of meeting attendance fees. In this respect, the Chairman of the Audit Committee is entitled to a fee of Baht 12,000 per meeting whereas each member of the Audit Committee is entitled to a fee of Baht 8,000 per meeting.

3. Remunerations for the Nominating and Remunerations Committee and Investment Committee

According to the resolution of the Board of Directors, the Chairman of the committee is entitled to a fee of Baht 12,000 per meeting whereas each member of the committee is entitled to a fee of Baht 8,000 per meeting.

4. Remunerations for other Committees

Other committees of the Association are Market Practice Committee, Market Regulation Committee, Market Information Committee, Disciplinary Committee, and Appeal Committee. The Board of Directors has resolved to pay the remunerations to each member of each committee in the form of meeting fee. The Chairman of each committee is entitled to a fee of Baht 4,000 per meeting whereas each member of each committee is entitled to a fee of Baht 3,000 per meeting.

Chapter 5 The Role of the ThaiBMA

The ThaiBMA is licensed to operate as a securities business related association under the Section 230 of the Securities and Exchange Commission Act B.E. 2535 (1992), with the objectives to be the SRO and promote the Thai bond market development. The key functional roles of the ThaiBMA are as follows:

Self-Regulatory Organization (SRO)

- Performing market monitoring and surveillance to ensure that all trading activities are in compliance with relevant laws and regulations as well as to prevent any unfair trading practices.
- Examining trading reports and disclosing information about bond trading in order that the market can use such information for reference in investment decision-making.

- Setting forth code of ethics and standard of good market practice on secondary bond market; issuing rules and guidelines for member supervision; and determining enforcement procedure and penalty provisions against those who act in breach of relevant rules and regulations The regulations and to ensure fair trading. notifications issued by the Association are carefully scrutinized and discussed by related committee before submitting for the Board of Directors' approval. Hearings are held before submitting for the Board of Directors' approval every time when the issuance of notification or any amendments thereof may have impact on the members. Moreover, any issuance of or amendment to notification relating to bond registration fees which has been approved by the Board of Directors must also be approved by the Office of the Securities and Exchange Commission (SEC) before coming into effect.
- Arranging bond trader examination and registration. The examination covers both professional skills as well as code of ethics in an attempt to enhance professionalism of market practitioners.

Market Convention and Standard

In order to enhance standards within the marketplace, major convention and standards issued by ThaiBMA are as follows:

- Standard formula for price/yield calculation for various types of bonds.
- Symbols for bond and short-term debt securities.
- Bond registration standards.
- The Thailand Annex of Global Master Repurchase Agreement which incorporates the supplemental terms and conditions for Thai domestic transactions.
- Market operational guidelines in case of emergency holidays.

Bond Information Center and Services

Accepting registration for both government and

private debt securities. The objective is to promote efficiency and transparency in disclosing, monitoring and verifying information related to the debt securities and their issuers.

- Acting as center for compilation and dissemination of bond related information via various channels including basic information of debt securities in the primary market and trading data in the secondary market, reference yields of different types of debt securities, analysis for investment, as well as investment news.
- Acting as a Bond Pricing Agency to disseminate reference yields for investors especially mutual funds for the purpose of mark to market.

Market Development and Education

- Yield Curve and Benchmark Bonds. ThaiBMA provides information to the public on the government bond yield curve and benchmark bonds on a daily basis through website and newspaper.
- Preparation and dissemination of documents, publications, electronic medias, text books, and innovative knowledge to enhance knowledge and understanding about the bond market and standards of business ethics.
- Market Education and Promotion. To expand investor understanding of the bond market, ThaiBMA provides extensive seminars and training programs for market participants and the general public. It also produces a comprehensive range of publications

The ThaiBMA strictly adheres to good corporate governance practices in taking the roles of bond market's SRO and bond information center in order to assure the stakeholders that the market is supervised and treated in a fair and equitable manner.

Chapter 6 Relationships with Stakeholders

The Board of Directors of The ThaiBMA realizes importance of relationships with stakeholders and places emphasis on the rights of all stakeholders based on fair and equitable treatment as follows:

Regulatory bodies and supporting government agencies

The ThaiBMA acts in compliance with relevant laws and regulations promulgated by the regulators and is ready for inspection at every process of its operations. The Association gives due regard to administration with integrity, transparency, and efficiency in order to attain the mandated mission; facilitating the nation's economic development; and preventing any possible conflicts of interest.

Members

Members of the ThaiBMA are supervised and treated on a fair and equitable manner. Besides, the arbitration process is arranged to settle any disputes which may arise as a result of trading activities between members and their counterparties to ascertain that the disputes are resolved with farness.

Bond Issuers

The ThaiBMA promotes fund mobilization through issuance of debt instruments which is deemed as an alternative for lower cost of financing. Fund raising via bond issuance will enable issuers to manage their financial positions more efficiently. In this regards, the ThaiBMA regularly and consistently organizes seminars and trainings for prospective issuers to enhance their understanding about the method and process of bond issuance as well as related rules and regulations.

Information users

The ThaiBMA realizes the importance of those who use data and information for analysis and supporting investment decision making. Accordingly, the Association has consistently developed and upgraded the efficiency in rendering information services in terms of format, content quality and dissemination channels. The ThaiBMA's website which serves as the main channel for information dissemination has been well recognized by international circles and cited as the most comprehensive website for domestic bond information.

Employees

The ThaiBMA places emphasis on the quality of life of its employees and is committed to create a favorable and pleasant working environment in order to maintain quality staffs with the organization. Moreover, the Association provides its employees with strong supports and opportunities for knowledge and skills development to ensure their maximum work efficiency.

The Society

The Association bears in mind its role and responsibility to the society, hence contributing to charitable activities. In particular, it acts as a major organization in disseminating information and knowledge related to the Thai bond market.

The ThaiBMA also puts emphasis on educational activities to promote knowledge and pays due regard to information disclosure to ensure that all stakeholders, including its members, investors, nonmember securities companies, students and academics, as well as the general public are provided with accurate, sufficient, and timely information for decision making. The efforts of the ThaiBMA in this regard are as follows:

- Providing of information via websites of the Association, namely, <u>www.thaibma.or.th</u>, <u>www.thaibond.com</u> and <u>www.ibond.thaibma.or.th</u>
- Arranging for the arbitration procedure and complaint process. The website http://www.thaibma.or.th/sro/complain.html is designated as a channel to receive complaints from investors and related parties to ascertain that all complaints, disputes, and any shortcomings are properly handled and all parties concerned are treated with fairness.
- Organizing of annual "ThaiBMA Best Bond Awards" ceremony to promote development of the Thai bond markets on various aspects as well as to enhance quality and professionalism of institutions involving in market transactions which is essential for the consistent and vigorous development of domestic bond market.

Chapter 7 Risk Management and Internal Control

The Association recognized the importance of risk management and internal control systems, thus

establishing the Association's risk management policy and framework which is in accordance with international enterprise risk management (ERM) principles. The ThaiBMA has also implemented the risk management structure within the organization by setting up a Risk Management Working Group, and operational systems and internal management processes of the Association have been developed to ensure that the risk management process is implemented efficiently and covers all key risk factors.

Regarding to internal control, the Association provides an annual internal audit which covers all main departments by sending a report of an internal audit result to the Audit Committee to ascertain that there are efficient operations and sufficient internal control systems.

In addition, the Association provides policies and regulations relating to internal control such as Chinese wall policy in order to prevent insider information and places great emphasis on a security of information technology system, bond information database, and backup data as well as a security of computer system to ascertain the efficiency of data processor and accuracy.

The Association also provides Disaster recovery Plan and Alternate Site for emergency incidents as well as Business Continuity Plan to ascertain that the operation system especially in the part of services for the third party is able to continue to operate in any incident.

Chapter 8 Business Ethics

The ThaiBMA is fully confident that the adoption of code of conduct and business ethics is fundamental factor for the promotion and upgrading of good corporate governance. The Board of Directors has granted approval to the Association's code of conduct which sets out the operational guidelines for directors, executives and staffs to pursue in carrying out their duties and responsibilities according to good corporate governance principles. The code of conduct is published in the form of hard copy for distribution to directors, executives and employees. Every employee shall sign off to acknowledge the receipt of the code of

conduct handbook and be committed to act in compliance with the said code of conduct which provides the framework for the ThaiBMA's standard of practice. The Association also assigns a responsible person to continually monitor results of operations and update the said code of conduct from time to time.

Chapter 9 Conflicts of Interest Prevention

The Association realizes the importance of avoiding any potential bias or event that would lead to a conflict of interest. The policy of conflict of interest prevention is clearly stated in the code of conduct such that the directors, executives and employees are forbidden from entering any transactions that might lead to conflicts of interest with the Association. In case where there is a conflict of interest, due regard should be paid to the benefit of the Association and disclosure must be made to the Board of Directors, or the President or the superior and immediately reported to the Department of Regulations and Compliance. In addition, the ThaiBMA has issued a number of notifications and regulations in an attempt to prevent conflicts of interest, for instance, the ThaiBMA's Notification regarding investment in or holding of securities by its executives and staffs, the ThaiBMA's Notification regarding information confidentiality and insider information, and the ThaiBMA's Regulation on guidelines for seconding and transfer of employees to other departments, etc.

ANNEX

The composition of the Board of Directors, the Audit Committee and Committees of the ThaiBMA and their attendance for meetings during 2013 were as follows:

1. Board of Directors

| No. | Name | Position | Term in Office | Attendance of meeting |
|-----|-----------------------------------|---|-----------------------|-----------------------|
| 1. | Mr. Pisit Leeahtam, Ph.D.* | Chairman of the Board and Independent Director | 22 Apr 14 – 21 Apr 17 | 7/8 |
| 2. | Mr. Pakhawat Kovithvathanaphong** | Director | 22 Apr 15 – 21 Apr 18 | 8/8 |
| 3. | Mr. Singha Nikornpun [*] | Independent Director | 22 Apr 14 – 21 Apr 17 | 8/8 |
| 4. | Mr. Sa-ard Theerarojanawong | Director | 22 Apr 12 – 21 Apr 15 | 12/12 |
| 5. | Mr. Thiti Tantikulanan | Director | 23 Apr 13 – 22 Apr 16 | 8/12 |
| 6. | Mrs. Suchada Sodthibhapkul** | Director | 22 Apr 15 – 21Apr 18 | 7/8 |
| 7. | Mr. Sutee Losoponkul | Director | 23 Apr 13 – 22 Apr 16 | 10/12 |
| 8. | Mr. Prakob Phiencharoen | Director | 14 May 13 – 23 Apr 15 | 8/12 |
| 9. | Mr. Win Phromphaet | Independent Director | 23 Apr 13 – 22 Apr 16 | 10/12 |
| 10. | Mrs. Voravan Tarapoom | Independent Director | 24 Apr 12 – 23 Apr 15 | 9/12 |
| 11. | Mr. Tada Phutthitada *** | Managing Director | 17 May 14 – 16 May 18 | 7/7 |
| 12. | Ms. Vachira Arromdee | Advisor to the Board | - | 3/3 |
| | Retired Directors | | | |
| 1. | Mr. Bandid Nijathaworn, Ph.D | Chairman of the Board and Independent Director | 22 Apr 11 – 21 Apr 14 | 4/4 |
| 2. | Mr. Sirichai Sakornratanakul | Independent Director | 22 Apr 11 – 21 Apr 13 | 4/4 |

Remarks: * Mr. Pisit Leeahtam, Ph.D. and, Mr. Singha Nikornpun were elected as the new directors to replace Mr. Bandid Nijathaworn, Ph.D., and Mr. Sirichai Sakornratanakul, respectively by the Ordinary General Meeting of Members on 22 April 2014

^{**} Mr.Pakhawat Kovithvathanaphong, and Mrs. Suchada Sodthibhapkul Completed their term of office and were re-elected by the Ordinary General Meeting of Members on 22 Apr 2014.

^{***} Mr.Tada Phutthitada was nominated as the new managing director to replace Mr.Niwat Kanjanaphoomin and was elected as the new director by the Ordinary General Meeting of Members on 22 Apr 2014.

2. Audit Committee

| No. | Name | Position | Term in Office | Attendance of meeting |
|-----|------------------------------|--|-----------------------|-----------------------|
| 1. | Mr. Singha Nikornpun* | Chairman of the Audit Committee and Independent Director | 8 May 14 – 21 Apr 17 | 3/3 |
| 2. | Mr. Win Phromphaet | Audit Committee and Independent Director | 11 Jun 13 – 22 Apr 16 | 4/5 |
| 3. | Mrs. Suchada Sodthibhapkul** | Audit Committee and Director | 11 Jun 13 – 21 Apr 17 | 5/5 |
| 4. | Mr. Thiti Tantikulanan | Audit Committee and Director | 11 Jun 13 – 22 Apr 16 | 5/5 |
| | Retired Director | | | |
| 1. | Mr. Sirichai Sakornratanakul | Chairman of the Audit Committee and Independent Director | 22 Apr 11 – 21 Apr 14 | 2/2 |

<u>Remark: *</u> Mr. Singha Nikornpun was elected as the new Audit Committees by the resolution of the Board of Directors meeting 5/2014 on May 8, 2014

^{**} Mrs. Suchada Sodthibhapkul Completed their term of office and were re-elected by the Ordinary General Meeting of Members on 22 Apr 2014.

3. Market Practice Committee

| No. | Name | Position | Organization |
|-----|------------------------------|-----------|---|
| 1. | Mrs. Vorawan Tarapoom | Chairman | Board of Director [BBL Asset Management Co.,Ltd.] |
| 2. | Mr. Tada Phutthitada | Committee | ThaiBMA |
| 3. | Ms. Korakot Phiniijphongphan | Committee | Securities and Exchange Commission |
| 4. | Miss Vilada Meeyam | Committee | Bank of Thailand |
| 5. | Ms. Chaovana Viwatpanachati | Committee | Representative from Federation of Accounting Professions |
| 6. | Mr. Ekachai Chongvisal | Committee | Association of Investment Management Companies |
| 7. | Prof. Anya Khanthavit, Ph.D. | Committee | Thammasat University |
| 8. | Mr. Yingyong Nilasena | Committee | Government Pension Fund |
| 9. | Mr. Tachaphol Kanjanakul | Committee | Representative from Member [Government Saving Bank] |
| 10. | Mr. Worapoj Peerawit | Committee | Representative from Member [TMB Bank Pcl.] |
| 11. | Mr. Decha Ngamtanapaisarn | Committee | Representative from Custodian Club [Kasikorn Bank Pcl.] |
| 12. | Mrs. Jeeraphat Pimantip | Committee | Representative from Member [Asia Plus Securities Pcl.] |
| 13. | Ms. Sarinthorn Suree | Committee | Representative from Member [CIMB Thai Pcl.] |
| 14. | Mr. Punya Pongsanarakul | Committee | Representative from Member [BNP PARIBAS, Bangkok Branch] |
| 15. | Mr. Trin Indraopas | Committee | TT&T Pcl. |
| 16. | Mr. Trirat Puttaraksa | Secretary | ThaiBMA |

4. Market Regulation Committee

| No. | Name | Position | Organization |
|-----|---------------------------------|-----------|---|
| 1. | Mr. Singha Nikornpun | Chairman | Board Of Director |
| 2. | Mr. Tada Phutthitada | Committee | ThaiBMA |
| 3. | Ms. Korakot Phiniijphongphan | Committee | Securities and Exchange Commission |
| 4. | Mrs. Vanaporn Laksanasut | Committee | Bank of Thailand |
| 5. | Mr. Ekachai Chongvisal | Committee | Association of Investment Management Companies |
| 6. | Ms. Ladawan Yasothorn | Committee | Representative from Member [Standard Chartered Bank (Thailand) Co. Ltd.] |
| 7. | Mr. Sorasit Naddhabhan | Committee | Representative from Member [CITIBANK, N.A.] |
| 8. | Mr. Teerapol Rattakul | Committee | Representative from Member [Siam Commercial Bank Pcl.] |
| 9. | Mr. Vorachai Vudthithornnatirak | Committee | Representative from Member [Kasikorn Bank Pcl.] |
| 10. | Mr. Apichatt Tungkiatsilp | Committee | Representative from Member [KGI Securities Pcl.] |
| 11. | Mr. Supakit Jirapraditkul | Committee | Legal Expert [Stock Exchange of Thailand] |
| 12. | Ms. Suwannee Limpanavongsaen | Committee | Representative from Compliance Club [Trinity Securities Pcl.] |
| 13. | Ms. Niyada Seneemanomai | Committee | Representative from Social Security office |
| 14. | Mr. Trin Indraopas | Committee | TT&T Pcl. |
| 15. | Miss Ariya Tiranaprakij | Secretary | ThaiBMA |

5. Market Information Committee

| No. | Name | Position | Organization |
|-----|---------------------------------|-----------|--|
| 1. | Mr. Pisit Leeahtam, Ph.D. | Chairman | Board of Director |
| 2. | Mr. Tada Phutthitada | Committee | ThaiBMA |
| 3. | Ms. Duangdao Pantoomvanich | Committee | Securities and Exchange Commission |
| 4. | Ms. Penluk Lothuvachai | Committee | Bank of Thailand |
| 5. | Mr. Ekachai Chongvisal | Committee | Association of Investment Management Companies |
| 6. | Mr. Santi Kiranand, Ph.D | Committee | Representative from Credit Rating Agency [TRIS Rating Co.,Ltd] |
| 7. | Mr. Anucha Laokwansatit | Committee | American International Assurance. |
| 8. | Ms. Pataravasee Suvarnsorn | Committee | Thailand Securities Depository |
| 9. | Ms. Orathai Lumlerdsuppunyu | Committee | Representative from Member [Bangkok Bank Pcl.] |
| 10. | Mr. Tawatchai Pramualcharoenkij | Committee | Representative from Member [Krung Thai Bank Pcl.] |
| 11. | Mrs. Anchalee Sukpatrapirom | Committee | Representative from Member [UOB Bank Pcl.] |
| 12. | Mr. Adisak Teeramasvanich | Committee | Representative from Member [HSBC Bank] |
| 13. | Mrs. Duangrat Watanapongchat | Committee | Representative from Member [KT ZMICO Securities Co.,Ltd] |
| 14. | Ms. Jaroungpon Hoonsiri | Committee | Custodian Club [Deutsche Bank] |
| 15. | Mr. Trin Indraopas | Committee | TT&T Pcl. |
| 16. | Mr. Suchart Thanathitiphan | Secretary | ThaiBMA |

6. Disciplinary Committee

| No. | Name | Position | Organization |
|-----|--------------------------------|-----------|--|
| 1. | Mrs. Voravan Tarapoom | Chairman | Board of Director |
| 2. | Mr. Santi Kiranand, Ph.D | Committee | Representative from Credit Rating Agency [TRIS Rating Co.,Ltd] |
| 3. | Mr.Weerachote Jirabowornpongsa | Committee | Securities Business Expert |
| 4. | - | Committee | Securities Business Expert |
| 5. | Mr. Win Phromphaet | Committee | Social Security Office |
| 6. | Ms. Ariya Tiranaprakij | Secretary | ThaiBMA |

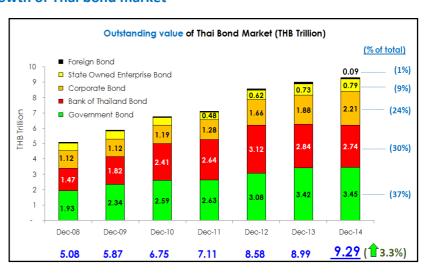
7. Appeal Committee

| No. | Name | Position | Organization |
|-----|-----------------------------------|-----------|---|
| 1. | Mr. Singha Nikornpun | Chairman | Board Of Director |
| 2. | Mr. Suwit Rojanavanich | Committee | Securities Business Expert |
| 3. | Mrs. Alisara Mahasandana | Committee | Securities Business Expert |
| 4. | Mr. Supakit Jirapraditkul | Committee | Legal Expert [Stock Exchange of Thailand] |
| 5. | Prof. Prawit Nilsuwannakul, Ph.D. | Committee | Finance & Accounting expert |
| 6. | Ms. Ariya Tiranaprakij | Secretary | ThaiBMA |

THAI Bond Market 2014 in Summary

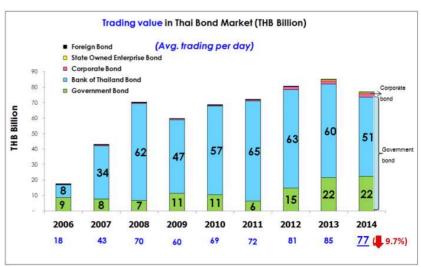
Growth of Thai bond market

As of end 2014, the outstanding value of Thai bond market was THB 9.29 million, increased by 22 times from 1999. Government bond accounted for 37% of the total outstanding value.



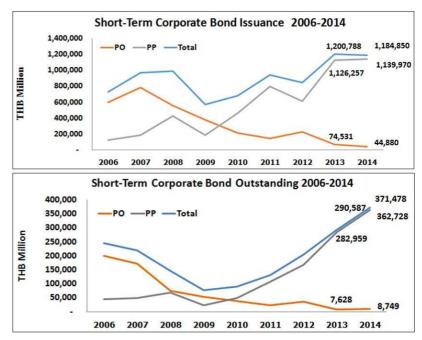
Trading value in the bond market

Total daily trading value amounted to THB 77,000 million, most of which were from government sector securities. Daily trading value on corporate bonds amounted to THB 2,400 million



Issuance and Outstanding value of short-term corporate bonds

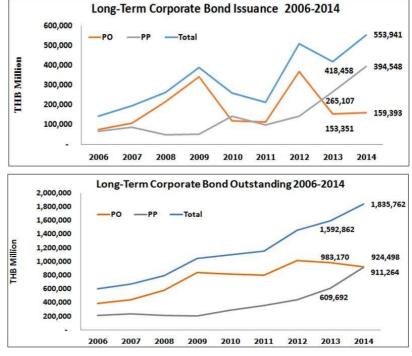
Issuance of short-term corporate bonds in 2014 totaled THB 1.18 trillion, slightly declined from THB 1.2 trillion last year whereas the outstanding increased to THB 371 billion from THB 290 billion last year. Portion of Private placement issues has increased significantly.



PO = Public Offering PP = Private placement

Issuance and Outstanding value of long-term corporate bonds

Issuance of long-term corporate bond in 2014 reached an all-time high at THB 553 billion, up by 32% from 2013. Corporate bond issued through Private placement (PP) rose significantly, making the outstanding of PP and PO bonds close to the same level.



PO = Public Offering PP = Private placement

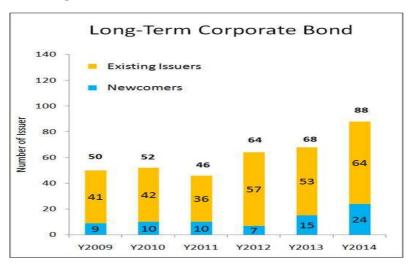
Number of issuers of short-term bonds 2006 - 2014

In 2014, the number of companies issuing short-term debt instruments increased to 133 companies, of which 56 companies are newcomers.



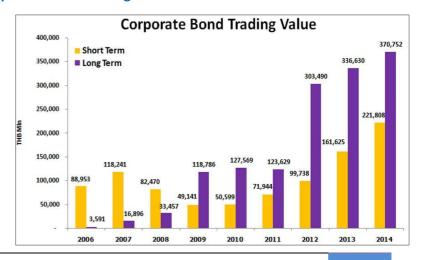
Number of issuers of long-term bonds 2006 - 2014

In 2014, issuers of long-term corporate bonds hit the highest record at 88 issuers, of which 24 were newcomers.

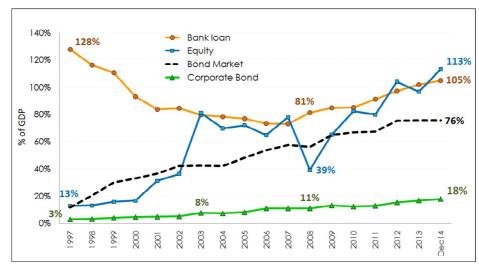


Corporate bond trading value

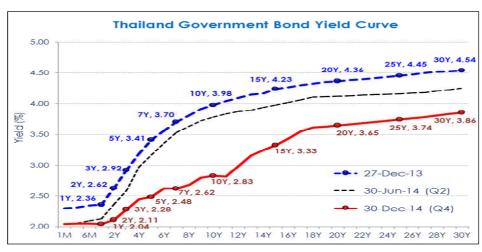
In line with rising issuance, trading value of corporate bonds increased both short-term and long-term.



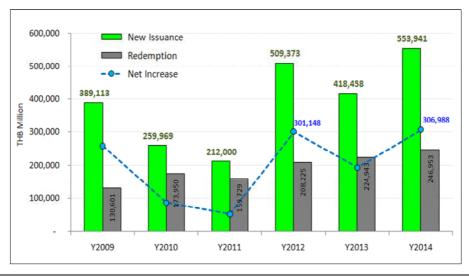
Total Bond Outstanding 2008-2014



Yield Movement 2014



Total value of new CORPORATE BOND issuance 2009-2014 (Unit: THB million)



Financial highlights of ThaiBMA

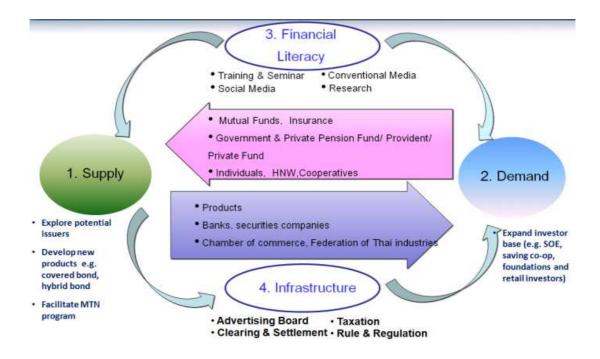
Unit :THB million

| 2014 | 2013 |
|-------|--|
| 157.3 | 117.6 |
| 120.4 | 111.5 |
| 36.9 | 6.1 |
| 82.7 | 76.7 |
| 74.6 | 40.9 |
| 37.7 | 34.8 |
| 463.3 | 388.4 |
| 185.5 | 185.5 |
| 27.6 | 27.3 |
| 250.2 | 175.7 |
| | 157.3 120.4 36.9 82.7 74.6 37.7 463.3 185.5 27.6 |

2014 Performance and Activities of Board of Directors

The Board of Directors approved the strategy and action plan for "Corporate bond market development", comprising of 4 main areas; - Supply – Demand - Financial Literacy - Infrastructure

The goal is to develop Thai corporate bond market to grow in size, variety in structure and credit risks which can better serve diverse investment and fund-raising needs in the future.



Action plan 2014 for corporate bond market development

1. Supply

- 1.1 Company Visits
- Visits to 24 companies to provide suggestions on corporate bond issuance
- In 2014, corporate bond issuance reached an all time high at THB 553,940 million while the number of newcomers was as high as 24 firms.
- 1.2 Promoting knowledge and understanding to potential issuers though a series of training and seminar throughout the years.
- The Seminar "Thailand capital market development: Local currency bond & structured products" in cooperation of International Finance Corporation (IFC)
- The Seminar with MAI "Corporate bond: Alternative for fund-raising" to MAI-listed companies to share knowledge and experiences on corporate bond issuance.
- The Seminar in Chiang mai "Empower business with bonds" in cooperation with Bank of Thailand, the Trade Chamber of Chiang mai, the Chiang mai Industry federation, held at Bank of Thailand, Northern branch
- The seminar "Corporate bonds: choices for lowinterest rate era" attended by over 300 participants from potential issuers
- Training program on "Preparation for issuing corporate bond" for companies interested to raise funds
- 1.3 The seminar and road show "One Step Beyond with Bond Issue" jointly with the Securities and Exchange Commission (SEC) to encourage fund raising alternative through bond issuance for the corporate sector

2. Demand

Organized training and seminar as well as participating in joint activities with strategic partners namely SEC, Association of investment management companies (AIMC), Thailand Investor Association

- (TIA), Thailand securities Institute (TSI) to promote understanding on bond investment.
- Seminar for public investors in Bangkok
- Seminar on bond investment, jointly with Bank of Thailand in Chiangmai, attended by 250 participants.
- Training session for members of TIA

3. Bond Literacy

- 3.1 Training to promote professionalism of bond market personnel through 11 sessions of training and workshop throughout the year e.g.
- Bond Market Analysis I, II
- Managing Investment Portfolio
- Value at Risk for enhancing portfolio's return and risk management
- Bond Regulatory Update
- Trader Refresher Course

4. Infrastructure

- 4.1 Proposing an amendment on related regulations to facilitate issuance and offering of bonds in Thailand
- Easing "Baht bond" regulation to increase flexibility of foreign-registered entities with Thai interest to issue Baht-denominated bonds in Thailand under SEC framework without quota limit.
- Facilitate dollar-denominated bonds issued by Thai entities to be sold to accredited Investor (II+HNW) in the secondary market.
- 4.2 Proposing an amendment on related regulations that are considered impediments for investment such as
- Exemption of capital gain tax for individuals
- Reduction of special business tax of insurance companies
- Development of MTN program
- 4.3 Promoting the development of various types of fixed-income products such as Infrastructure bond

5. Others

- 5.1 Promoting business opportunities in the bond market for securities companies by organizing training and seminar on "Business opportunities for securities firms in the corporate bond market".
- 5.2 Arranging forums to exchange views and get voices of concern from stakeholders such as banks, securities companies, issuers, etc.
- 5.3 Luncheon talk on "Corporate Bond Market Development: Lessons Learned from Global Experiences" to educate bond market stakeholders
- 5.4 Implement online registration for all short-term bonds to increase efficiency and accuracy.
- 5.5 Employing automated system for trading report by using 'Web service' to help reduce error in reporting of transactions and enhanced features of reporting platform to provide more flexibility on amending and monitoring reported transactions.
- 5.7 Easing regulation regarding sanctions imposed on error trading report by exempting fines on insignificant error.

THAIBMA'S ACTIVITIES 2014

Compliance Certificate Course on January 23-24, 2014





Two day training Program "Bond Market Analysis" on May 22-23, 2014



Seminar for Retail investors on April 4, 2014



"Best Bond Award" Ceremony on April 1, 2014



The seminar "Corporate bonds: choices for low-interest rate era" attended by over 300 participants from potential issuers



Workshop in cooperation with International Finance Corporation (IFC) on "Capital Market Development: Local Currency Bond & Structure Bond" on July 4,2014



Training program on "Preparation for issuing corporate bond" on September 11-12, 2014



Bond Regulatory Update on August 22, 2014



Covered Bond Workshop on October 14, 2014



Activities to promote corporate social responsibility on August 30, 2014



The joint seminar with *MAI* "Sharing experiences on corporate bond issuance" on November 5, 2014



THAI BOND MARKET MOVEMENT IN 2014

I. Primary Market

The amount of fund raising though corporate bond market reached an all time high in 2014. 88 corporate firms, of which were 24 newcomers, issued long-term bond totaled THB 553,900 Mln, increased by 32% from 2013. The number of long-term corporate issuers increased from 68 companies in 2013 to 88 companies in 2014, with the issue size ranging from THB 50 million to THB 15,000 million, and the issue rating ranging from AAA to Non-rate.

On the government sector, THB 4,677.45 billion of the Bank of Thailand (BOT) bonds were auctioned in 2014, decreased by 20% from the previous year. New issuance of Commercial paper registered with ThaiBMA totaled THB 1,184.84 billion, or 1% lower than those in 2013. The auctioned T-Bills amounted to THB 967.47 billion, increased by 148%; while, government bonds totaled THB 534.83 billion, increased by 3% from the previous year. New issuance of State Owned Enterprise (SOE) bonds totaled THB 162.25 billion in 2014, dropped by 36% from those in 2013; whereas, new issues of Foreign bonds totaled THB 11.59 billion, lower by 54% from the previous year.

Table 1: NEW ISSUANCE REGISTERED BOND AT THAIBMA

| | | | Unit: THB Mln |
|---------------------------|-----------|-----------|---------------|
| Туре | 2013 | 2014 | Growth (%) |
| Government Bond | 518,696 | 534,826 | ☆ 3% |
| Treasury Bills | 389,907 | 967,467 | 1 48% |
| State Own Enterprise Bond | 252,506 | 162,247 | -36% |
| State Agency Bond | 5,850,354 | 4,677,452 | -20% |
| Long-term Corporate Bond | 418,458 | 553,941 | ☆ 32% |
| Commercial Paper | 1,201,105 | 1,184,843 | -1% |
| Foreign Bond | 25,350 | 11,590 | -54% |
| Total | 8,656,376 | 8,092,366 | -7% |

New issuances of long-term corporate bonds were THB 553.94 billion, increased by 32% from the previous year.

Outstanding Value of ThaiBMA Registered Bonds

The total outstanding value of ThaiBMA registered bonds as of December 2014 amounted THB 9,287.29 billion, a growth of 3% from the previous year. This consisted of THB 3,355.68 billion of government bonds, THB 2,742.76 billion of State Agency (SA) bonds, THB 1,835.76 billion of long-term corporate bonds, THB 793.24 billion of SOE bonds, THB 371.47 billion of commercial papers, and THB 91.37 billion of foreign bonds (*See Table 2*).

TABLE 2: THAIBMA REGISTERED BOND OUTSTANDING

Unit: THB MIn

| Туре | 2013 | 2014 | Growth |
|---------------------------|-----------|-----------|--------------|
| Government Bond | 3,336,937 | 3,355,677 | 1 % |
| Treasury Bills | 80,000 | 97,010 | 1 21% |
| State Own Enterprise Bond | 731,585 | 793,240 | ∱ 8% |
| State Agency Bond | 2,843,377 | 2,742,756 | -4% |
| Corporate Bond | 1,883,446 | 2,207,230 | 介 17% |
| -Long-term Corporate Bond | 1,592,862 | 1,835,762 | 1 5% |
| -Commercial Paper | 290,584 | 371,468 | 企 28% |
| Foreign Bond | 116,474 | 91,374 | -22% |
| Total | 8,991,819 | 9,287,288 | ↑ 3% |

The largest portion of long-term corporate bonds outstanding was in Energy & Utilities (20%), followed by the Banking sector (18%), Property Development sector (11%), Financial and Securities sector (9%), Construction Materials sector (9%), Transportation and Logistics (4%), Information and communication Technology (3%), and Others (26%). Taking into account of the number of corporate bonds issuers, the proportion of issuers rating A has decreased from 47% to 38%. On the other hand, the portion of issuers rating BBB (BBB+/BBB/BBB-) and Non-rate has increased 31% and 13% respectively. (See Figures 1 and 2).

FIGURE 1: CORPORATE BOND'S OUTSTANDING VALUE BY BUSINESS SECTOR (as of Dec 30, 2014)

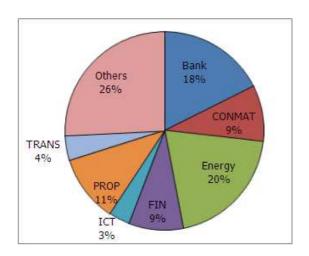
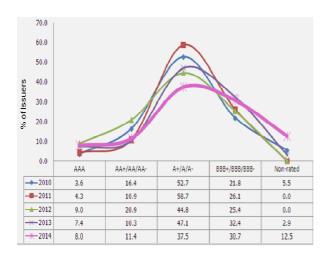


FIGURE 2: PROPORTION OF CORPORATE BOND ISSUER BY RATING



II. Bond Trading Activities in 2014

In 2014, total outright trading value was THB 18,867.22 billion, 10% lower than in 2013 *(See Table 3)*. Trading activities in 2014 continued to be concentrated in BOT bond, accounted for THB 12,516.84 billion or 66.34% of the total outright trading value. The government bonds accounted for THB 4,103.77 billion, followed by THB 1,381.69 billion of T-Bills, THB 370.75 billion of long-term corporate bonds, THB 236.12 billion of SOE bonds, THB 221.81 billion of commercial paper, and THB 36.23 billion of foreign bonds.

TABLE 3: THAIBMA OUTRIGHT TRADING AND OUTSTANDING VALUE (THB MIn) BETWEEN 2013 & 2014

| Unit: THB M | | | | | | | |
|-----------------------------|------------------|-------------|------------------|-------------|----------|-------------|--|
| Туре | 201 | 3 | 201 | 4 | % Change | | |
| | Outright Trading | Outstanding | Outright Trading | Outstanding | Trading | Outstanding | |
| Government Bond | 4,710,929 | 3,336,937 | 4,103,772 | 3,355,677 | -13% | 1% | |
| State Own Enterprise | 270,704 | 731,585 | 236,121 | 793,240 | -13% | 8% | |
| T-Bills | 574,356 | 80,000 | 1,381,692 | 97,010 | 141% | 21% | |
| State Agency | 14,806,299 | 2,843,377 | 12,516,839 | 2,742,756 | -15% | -4% | |
| LT Corporate bond | 336,630 | 1,592,862 | 370,752 | 1,835,762 | 10% | 15% | |
| Commercial Paper | 161,625 | 290,584 | 221,808 | 371,468 | 37% | 28% | |
| Foreign Bond | 36,324 | 116,474 | 36,234 | 91,374 | 0% | -22% | |
| Total Value | 20,896,868 | 8,991,819 | 18,867,218 | 9,287,288 | -10% | 3% | |
| Total Value (TTM > 1 year) | 6,727,273 | | 5,998,059 | | -11% | | |
| - No. of trading days | 245 | | 245 | | 0% | | |
| - Monthly Average | 560,606 | | 499,838 | | -11% | | |
| - Daily Average | 27,458 | | 24,482 | | -11% | | |
| No. of Outright Transaction | 148,673 | | 145,408 | | -2% | | |
| - Monthly Average | 12,389 | | 12,117 | | -2% | | |
| - Daily Average | 607 | | 594 | | -2% | | |
| Dealer Participation | 35 | | 40 | | 14% | | |

However, total outright trading value with over 1 year maturity stood at THB 5,998.06 billion, 11% lower than in 2013. Average daily outright trading value with maturity over 1 year stood at THB 24.48 billion in 2014, 11% lower than the amount of THB 27.46 billion in 2013.

Total outright trading of long-term corporate bonds in 2014 totaled THB 370.75 billion or 1.97% of the total outright trading value. The largest portion of corporate bonds outright trading value was in Financial Institution sector (22%), followed by Energy sector (17%), the Property sector (13%), and Banking sector (8%).

Market Participants

In 2014, 71% of the total outright trading value came from transactions between dealers and their clients, whereas 29% was inter-dealer transactions. Major active investors were Asset Management Companies (61%), following by foreign companies (FCO) (13%), domestic companies (DCO) (7%), insurance companies (5%), non-dealer financial institutions (NDL) (4%), individuals (0.3%) and others (10%).

The top ten active member dealers for outright trading with over 1 year maturity in 2014 comprised of seven local commercial banks, namely: Bangkok Bank Plc (8.70% of market share), Standard Chartered Bank (8.16%), Siam Commercial Bank Plc (7.80%), Kasikorn Bank Plc (6.77%), CIMB Thai Bank Plc (6.19%), TMB Bank Plc (6.01%), Krung Thai Bank Plc (5.77%), and three foreign commercial banks: The Hongkong and Shanghai Banking Corporation Limited (HSBC)

(8.04%), CITI Bank (7.32%), and DEUTSCHE Bank AG, Bangkok Branch (6.01%). (See Table 4).

TABLE 4: TOP 10 ACTIVE MEMBER DEALERS (Exclude < 1 Yr Bonds)

| Ranking (2013) | Dealers | Outright Trading Value (THB Bln) | Market Share |
|-------------------|---------|-------------------------------------|--------------|
| 1 | BBL | 693,872.40 | 8.70% |
| 2 | SCBT | 650,842.53 | 8.16% |
| 3 | HSBC | 641,731.14 | 8.04% |
| 4 | SCB | 622,443.97 | 7.80% |
| 5 | CITI | 583,794.62 | 7.32% |
| 6 | KBANK | 540,159.72 | 6.77% |
| 7 | CIMBT | 493,415.69 | 6.19% |
| 8 | TMB | 479,364.26 | 6.01% |
| 9 | DBBK | 479,101.10 | 6.01% |
| 10 | KTB | 460,208.96 | 5.77% |
| | Other | 2,332,437.37 | 29.24% |
| | Total | 7,977,371.77 | 100.00% |

Market Liquidity

In 2014, the turnover ratio (outright transaction only) for all types of bonds was 2.03 times, dropping from the ratio of 2.32 times in 2013. In particular, the turnover ratio of SA bonds was 4.56 times, followed by government bonds (1.22 times), commercial paper (0.6 times), SOE bonds (0.30 times), foreign bonds (0.40 times), and long-term corporate bond (0.20 times).

The top five active issues of government bonds were LB196A, LB176A, LB236A, LB21DA and LB155A (See **Table 5)**, whereas the top five active SOE bonds were GGLB16NA, GGLB189A, GGLB157C, GGLB156A and GGLB148A (See Table 6). With regards to long-term corporate bonds, the top five active issues were TLT155A, TLT14DA, IRPC147A, TOP273A, and DTAC167A (See Table 7).

TABLE 5: TOP 5 MOST ACTIVE GOVERNMENT BONDS

| Issue | Type/ Rating | TTM (Yrs.) | High Yield (%) | Low Yield (%) | Trading Value (THB Mln) | Turnover Ratio (%) | Last Trade Date |
|--------------|-----------------|---------------|-------------------|------------------|----------------------------|-----------------------|-----------------|
| Government B | ond | | | | | | |
| LB196A | Loan Bond | 4.45 | 3.72 | 2.05 | 1,019,428 | 337.57 | 30-Dec-14 |
| LB176A | Loan Bond | 2.46 | 3.42 | 2.00 | 743,732 | 340.10 | 30-Dec-14 |
| LB236A | Loan Bond | 8.46 | 4.09 | 2.65 | 498,978 | 252.20 | 30-Dec-14 |
| LB21DA | Loan Bond | 6.97 | 3.95 | 2.54 | 435,306 | 206.75 | 30-Dec-14 |
| LB155A | Loan Bond | 0.39 | 2.74 | 1.70 | 377,516 | 494.54 | 30-Dec-14 |

TABLE 6: TOP 5 MOST ACTIVE STATE OWNED **ENTERPRISE BONDS**

| Issue | Type/ Rating | TTM (Yrs.) | High Yield (%) | Low Yield (%) | Trading Value (THB Mln) | Turnover Ratio (%) | Last Trade Date |
|---------------|-----------------|---------------|-------------------|------------------|----------------------------|-----------------------|-----------------|
| State Owned E | nterprise Bond | | | | | | |
| GGLB16NA | Guaranteed | 1.92 | 3.17 | 2.28 | 55,918 | 80.37 | 18-Dec-14 |
| GGLB189A | Guaranteed | 3.74 | 3.39 | 2.58 | 24,675 | 41.82 | 30-Dec-14 |
| GGLB157C | Guaranteed | 0.57 | 2.56 | 2.15 | 9,160 | 104.10 | 17-Dec-14 |
| GGLB156A | Guaranteed | 0.44 | 2.30 | 2.12 | 7,776 | 56.35 | 15-Dec-14 |
| GGLB148A | Guaranteed | | 2.29 | 2.10 | 5,178 | | 4-Jun-14 |

TABLE 7: TOP 5 MOST ACTIVE LONG TERM **CORPORATE BONDS**

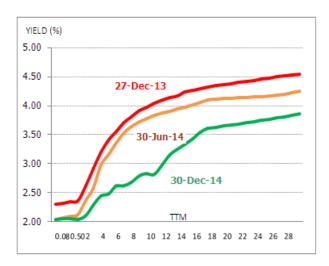
| Issue | Type/ Rating | TTM (Yrs.) | High Yield (%) | Low Yield (%) | Trading Value (THB Mln) | Turnover Ratio (%) | Last Trade Date |
|---------------|-----------------|---------------|-------------------|------------------|----------------------------|-----------------------|-----------------|
| Corporate Bon | d | | | | | | |
| TLT155A | AAA | 0.41 | 3.05 | 2.38 | 10,918 | 202.18 | 26-Dec-14 |
| TLT14DA | AAA | - | 2.94 | 2.24 | 8,380 | | 19-Nov-14 |
| IRPC147A | A-(tha) | | 2.90 | 2.62 | 6,624 | | 11-Jun-14 |
| TOP273A | AA-(tha) | 12.23 | 4.90 | 4.17 | 6,167 | 82.22 | 4-Nov-14 |
| DTAC167A | AA | 1.57 | 3.95 | 2.42 | 5,168 | 103.37 | 3-Dec-14 |

Yield Movement and the ThaiBMA Bond Index

During Comparing yield's movement of the government bond at the end of 2014 with the previous year, short-term bonds' yield decreased around 25 basis point amid the decline of policy rate (from 2.25% to 2.0% in Mar 2014). While the yield of long-term bond (longer than 1 year) went down 60-110 basis point as economic recovery in domestic and international was slower than market's expectation (See Figure 3). Furthermore, the yield spread of 2 and 10 years Thai bonds remainedl at the same or higher than many ASEAN countries such as Malaysia, Indonesia, etc.

There were THB 69,900 million of foreign outflows the first five months of 2014 partly due to political uncertainties in Thailand together with concern about the Fed tapering the U.S. asset purchasing program (QE). However, after economic roadmap drawn up by the National Council for Peace and Order (NCPO) in late 2014, a large amount of foreign capital flowed into the bond market (especially in long-term bond which has BHT 109,000 of net inflow during Jun-Dec). Nevertheless, total net capital flow 2014 amounted BHT 26,200 Mln, it can be seen that foreigners hold bonds at value of 683,215 million baht which is 3.7 percent lower than the value of 707,902 million baht at the end of 2013.

FIGURE 3: THAIBMA GOVERNMENT BOND YIELD CURVE MOVEMENT



At the end of year 2014, ThaiBMA government bond's clean price index closed at 106.70, representing year-to-date return of 5.11%. Returns on ThaiBMA government bond index subgroup 1 (1-3 years), subgroup 2 (3-7 years), subgroup 3 (7-10 years), subgroup 4 (over 10 years) and subgroup 5 (less than 10 years) were 4%, 8.10%, 12.64%, 15.34%, and 7.05%, respectively. Return on corporate bonds index decreased from 3.90% in 2013 to 6.68% in 2014.

THE THAI BOND MARKET ASSOCIATION

FINANCIAL STATEMENTS AS AT DECEMBER 31, 2014

REPORT OF THE AUDITOR

To The Board of Directors and Members of

The Thai Bond Market Association

I have audited the accompanying financial statements of The Thai Bond Market Association, which comprise the statement of financial position as at December 31, 2014, and the statement of income and expenditure, statement of changes in capital fund and statement of cash flows for the year then ended, and a summary of significant accounting policies and other explanatory notes.

Management's Responsibility for the Financial Statements

Management is responsible for the preparation and fair presentation of these financial statements in accordance with the Financial Reporting Standards for Non-Publicly Accountable Entities, and for such internal control as management determines is necessary to enable the preparation of financial statements that are free from material misstatement, whether due to fraud or error.

Auditor's Responsibility

My responsibility is to express an opinion on these financial statements based on my audit. I conducted my audit in accordance with the Standards on Auditing. Those standards require that I comply with ethical requirements and plan and perform the audit to obtain reasonable assurance about whether the financial statements are free from material misstatement.

An audit involves performing procedures to obtain audit evidence about the amounts and disclosures in the financial statements. The procedures selected depend on the auditor's judgment, including the assessment of the risks of material misstatement of the financial statements, whether due to fraud or error. In making those risk assessments, the auditor considers internal control relevant to the entity's preparation and fair presentation of the financial statements in order to design audit procedures that are appropriate in the circumstances, but not for the purpose of expressing an opinion on the effectiveness of the entity's internal control. An audit also includes evaluating the appropriateness of accounting policies used and the reasonableness of accounting estimates made by management, as well as evaluating the overall presentation of the financial statements.

I believe that the audit evidence I have obtained is sufficient and appropriate to provide a basis for my audit opinion.

Opinion

In my opinion, the financial statements referred to above present fairly, in all material respects, the financial position of The Thai Bond Market Association as at December 31, 2014, and the financial performance and its cash flows for the year then ended in accordance with the Financial Reporting Standards for Non-Publicly Accountable Entities.

(Mr. Pojana Asavasontichai)

Certified Public Accountant

Registration No. 4891

Dharmniti Auditing Company Limited

Bangkok, Thailand

March 19, 2015

2015/061/1089

THE THAI BOND MARKET ASSOCIATION THE STATEMENTS OF FINANCIAL POSITION **AS AT DECEMBER 31, 2014**

ASSETS

| | | Baht | | |
|--|--------|----------------|----------------|--|
| | | 2014 | 2013 | |
| | Note | | | |
| Current assets | | _ | | |
| Cash and cash equivalents | 3 | 6,004,276.80 | 5,731,710.40 | |
| | 4 | 53,396,807.30 | 42,664,029.27 | |
| Current investments | | | | |
| Other current assets | | 985,990.62 | 1,250,764.94 | |
| Total Current Assets | | 60,387,074.72 | 49,646,504.61 | |
| Non-current assets | | | | |
| Investment in Private Fund | 2.6, 5 | 474,076,248.40 | 402,209,249.66 | |
| Equipment | 2.7, 6 | 5,276,152.94 | 4,312,844.07 | |
| Equipment supported by the Ministry of | | | | |
| Finance | 2.7, 7 | - | - | |
| Intangible assets | 2.8, 8 | 974,443.36 | 612,772.92 | |
| Intangible assets supported by the Ministry of | | | | |
| Finance | 2.8, 9 | - | - | |
| Other non-current assets | | 1,410,875.70 | 1,575,586.36 | |
| Total Non-Current Assets | | 481,737,720.40 | 408,710,453.01 | |
| TOTAL ASSETS | - | 542,124,795.12 | 458,356,957.62 | |

LIABILITIES AND CAPITAL FUND

Baht

| | | 2014 | 2013 |
|---|----------|----------------|----------------|
| | Note | | |
| Current liabilities | | | |
| Other payable | | 1,475,688.37 | 886,298.20 |
| Accrued expenses | | 2,767,438.83 | 1,142,436.00 |
| Deferred income | 2.4, 10 | 4,045,583.33 | 5,656,583.33 |
| Deferred income of support fund from the Ministry | | | |
| of Finance | 11 | - | - |
| Demolition provisions | | 666,547.00 | 929,348.00 |
| Other current liabilities | | 2,904,330.48 | 3,626,748.88 |
| Total Current Liabilities | | 11,859,588.01 | 12,241,414.41 |
| Non-current liabilities | | | |
| Deferred annual fee of registered debt securities | 2.3, 2.4 | 66,889,914.89 | 57,323,091.60 |
| Provisions for employee benefit | 12 | 47,591.02 | 347,222.52 |
| Total Non-Current Liabilities | | 66,937,505.91 | 57,670,314.12 |
| TOTAL LIABILITIES | | 78,797,093.92 | 69,911,728.53 |
| Capital fund | | | |
| Donated fund | | 185,529,785.29 | 185,529,785.29 |
| Initial capital fund from members | 2.2 | 27,560,000.00 | 27,260,000.00 |
| Accumulated fund | | 250,237,915.91 | 175,655,443.80 |
| TOTAL CAPITAL FUND | | 463,327,701.20 | 388,445,229.09 |
| TOTAL LIABILITIES AND CAPITAL FUND | | 542,124,795.12 | 458,356,957.62 |
| | • | | |

STATEMENTS OF INCOME AND EXPENDITURE

FOR THE YEAR ENDED DECEMBER 31, 2014

| Note Note | | | Baht | |
|---|---|--------|----------------|----------------|
| INCOME Incompany of the part of the pa | | | 2014 | 2013 |
| Membership annual fees 2.3 6,526,213.49 6,716,393.63 Admission fees for registered debt instruments 2.3 38,283,512.16 31,377,487.55 Annual fees for registered debt instruments 2.3 30,369,817.84 25,923,766.00 Service fees for data provision 2.3 37,026,323.78 36,566,581.12 Training fees and book support 3,705,700.00 4,074,400.00 Examination fees, training fees and registration fees 1,970,060.00 1,807,330.00 Support fund income from the Ministry of Finance 11 - 103,378.87 Earnings from investment in Private Fund 2.6,5 36,866,998.74 6,078,908.73 Interest income 1,617,173.83 1,806,036.05 Other income 877,441.52 3,222,554.22 Total income 157,243,241.36 117,676,836.17 EXPENDITURE 11 Data system expenses 2,317,691.99 2,510,751.36 Staff costs 57,193,551.50 49,848,903.24 Business development expenses 13,178,547.11 14,459,592.66 Administrative expenses 8,239,252.66 8,146,359.23 Depreciation 1,502,59 | | Note | | |
| Admission fees for registered debt instruments 2.3 38,283,512.16 31,377,487.55 Annual fees for registered debt instruments 2.3 30,369,817.84 25,923,766.00 Service fees for data provision 2.3 37,026,323.78 36,566,581.12 Training fees and book support 3,705,700.00 4,074,400.00 Examination fees, training fees and registration fees 1,970,060.00 1,807,330.00 Support fund income from the Ministry of Finance 11 - 103,378.87 Earnings from investment in Private Fund 2.6,5 36,866,998.74 6,078,908.73 Interest income 1,617,173.83 1,806,036.05 Other income 877,441.52 3,222,554.22 Total income 157,243,241.36 117,676,836.17 EXPENDITURE 11 Data system expenses 2,317,691.99 2,510,751.36 Staff costs 57,193,551.50 49,848,903.24 Business development expenses 13,178,547.11 14,459,592.66 Administrative expenses 8,239,252.66 8,146,359.23 Depreciation 1,502,597.43 1,381,692.74 Amortization of computer software 220,329.56 | INCOME | | | |
| Annual fees for registered debt instruments 2.3 30,369,817.84 25,923,766.00 Service fees for data provision 2.3 37,026,323.78 36,566,581.12 Training fees and book support 3,705,700.00 4,074,400.00 Examination fees, training fees and registration fees 1,970,060.00 1,807,330.00 Support fund income from the Ministry of Finance 11 - 103,378.87 Earnings from investment in Private Fund 2.6,5 36,866,998.74 6,078,908.73 Interest income 1,617,173.83 1,806,036.05 Other income 877,441.52 3,222,554.22 Total income 157,243,241.36 117,676,836.17 EXPENDITURE 11 2,317,691.99 2,510,751.36 Staff costs 57,193,551.50 49,848,903.24 Business development expenses 13,178,547.11 14,459,592.66 Administrative expenses 8,239,252.66 8,146,359.23 Depreciation 1,502,597.43 1,381,692.74 Amortization of computer software 220,329.56 408,298.27 Finance costs 8,799.00 27,068.00 | Membership annual fees | 2.3 | 6,526,213.49 | 6,716,393.63 |
| Service fees for data provision 2.3 37,026,323.78 36,566,581.12 Training fees and book support 3,705,700.00 4,074,400.00 Examination fees, training fees and registration fees 1,970,060.00 1,807,330.00 Support fund income from the Ministry of Finance 11 - 103,378.87 Earnings from investment in Private Fund 2.6,5 36,866,998.74 6,078,908.73 Interest income 1,617,173.83 1,806,036.05 Other income 877,441.52 3,222,554.22 Total income 157,243,241.36 117,676,836.17 EXPENDITURE 11 - Data system expenses 2,317,691.99 2,510,751.36 Staff costs 57,193,551.50 49,848,903.24 Business development expenses 13,178,547.11 14,459,592.66 Administrative expenses 8,239,252.66 8,146,359.23 Depreciation 1,502,597.43 1,381,692.74 Amortization of computer software 220,329.56 408,298.27 Finance costs 8,799.00 27,068.00 Total expenditure 82,660,769.25 </td <td>Admission fees for registered debt instruments</td> <td>2.3</td> <td>38,283,512.16</td> <td>31,377,487.55</td> | Admission fees for registered debt instruments | 2.3 | 38,283,512.16 | 31,377,487.55 |
| Training fees and book support 3,705,700.00 4,074,400.00 Examination fees, training fees and registration fees 1,970,060.00 1,807,330.00 Support fund income from the Ministry of Finance 11 - 103,378.87 Earnings from investment in Private Fund 2.6,5 36,866,998.74 6,078,908.73 Interest income 1,617,173.83 1,806,036.05 Other income 877,441.52 3,222,554.22 Total income 157,243,241.36 117,676,836.17 EXPENDITURE 11 Data system expenses 2,317,691.99 2,510,751.36 Staff costs 57,193,551.50 49,848,903.24 Business development expenses 13,178,547.11 14,459,592.66 Administrative expenses 8,239,252.66 8,146,359.23 Depreciation 1,502,597.43 1,381,692.74 Amortization of computer software 220,329.56 408,298.27 Finance costs 8,799.00 27,068.00 Total expenditure 82,660,769.25 76,782,665.50 | Annual fees for registered debt instruments | 2.3 | 30,369,817.84 | 25,923,766.00 |
| Examination fees, training fees and registration fees for registered traders 1,970,060.00 1,807,330.00 Support fund income from the Ministry of Finance 11 - 103,378.87 Earnings from investment in Private Fund 2.6,5 36,866,998.74 6,078,908.73 Interest income 1,617,173.83 1,806,036.05 Other income 877,441.52 3,222,554.22 Total income 157,243,241.36 117,676,836.17 EXPENDITURE 11 Data system expenses 2,317,691.99 2,510,751.36 Staff costs 57,193,551.50 49,848,903.24 Business development expenses 13,178,547.11 14,459,592.66 Administrative expenses 8,239,252.66 8,146,359.23 Depreciation 1,502,597.43 1,381,692.74 Amortization of computer software 220,329.56 408,298.27 Finance costs 8,799.00 27,068.00 Total expenditure 82,660,769.25 76,782,665.50 | Service fees for data provision | 2.3 | 37,026,323.78 | 36,566,581.12 |
| for registered traders 1,970,060.00 1,807,330.00 Support fund income from the Ministry of Finance 11 - 103,378.87 Earnings from investment in Private Fund 2.6,5 36,866,998.74 6,078,908.73 Interest income 1,617,173.83 1,806,036.05 Other income 877,441.52 3,222,554.22 Total income 157,243,241.36 117,676,836.17 EXPENDITURE 11 - Data system expenses 2,317,691.99 2,510,751.36 Staff costs 57,193,551.50 49,848,903.24 Business development expenses 13,178,547.11 14,459,592.66 Administrative expenses 8,239,252.66 8,146,359.23 Depreciation 1,502,597.43 1,381,692.74 Amortization of computer software 220,329.56 408,298.27 Finance costs 8,799.00 27,068.00 Total expenditure 82,660,769.25 76,782,665.50 | Training fees and book support | | 3,705,700.00 | 4,074,400.00 |
| Support fund income from the Ministry of Finance 11 - 103,378.87 Earnings from investment in Private Fund 2.6, 5 36,866,998.74 6,078,908.73 Interest income 1,617,173.83 1,806,036.05 Other income 877,441.52 3,222,554.22 Total income 157,243,241.36 117,676,836.17 EXPENDITURE 11 2,317,691.99 2,510,751.36 Staff costs 57,193,551.50 49,848,903.24 Business development expenses 13,178,547.11 14,459,592.66 Administrative expenses 8,239,252.66 8,146,359.23 Depreciation 1,502,597.43 1,381,692.74 Amortization of computer software 220,329.56 408,298.27 Finance costs 8,799.00 27,068.00 Total expenditure 82,660,769.25 76,782,665.50 | Examination fees, training fees and registration fees | | | |
| Earnings from investment in Private Fund 2.6, 5 36,866,998.74 6,078,908.73 Interest income 1,617,173.83 1,806,036.05 Other income 877,441.52 3,222,554.22 Total income 157,243,241.36 117,676,836.17 EXPENDITURE 11 Data system expenses 2,317,691.99 2,510,751.36 Staff costs 57,193,551.50 49,848,903.24 Business development expenses 13,178,547.11 14,459,592.66 Administrative expenses 8,239,252.66 8,146,359.23 Depreciation 1,502,597.43 1,381,692.74 Amortization of computer software 220,329.56 408,298.27 Finance costs 8,799.00 27,068.00 Total expenditure 82,660,769.25 76,782,665.50 | for registered traders | | 1,970,060.00 | 1,807,330.00 |
| Interest income 1,617,173.83 1,806,036.05 Other income 877,441.52 3,222,554.22 Total income 157,243,241.36 117,676,836.17 EXPENDITURE 11 | Support fund income from the Ministry of Finance | 11 | - | 103,378.87 |
| Other income 877,441.52 3,222,554.22 Total income 157,243,241.36 117,676,836.17 EXPENDITURE 11 Data system expenses 2,317,691.99 2,510,751.36 Staff costs 57,193,551.50 49,848,903.24 Business development expenses 13,178,547.11 14,459,592.66 Administrative expenses 8,239,252.66 8,146,359.23 Depreciation 1,502,597.43 1,381,692.74 Amortization of computer software 220,329.56 408,298.27 Finance costs 8,799.00 27,068.00 Total expenditure 82,660,769.25 76,782,665.50 | Earnings from investment in Private Fund | 2.6, 5 | 36,866,998.74 | 6,078,908.73 |
| Total income 157,243,241.36 117,676,836.17 EXPENDITURE 11 Data system expenses 2,317,691.99 2,510,751.36 Staff costs 57,193,551.50 49,848,903.24 Business development expenses 13,178,547.11 14,459,592.66 Administrative expenses 8,239,252.66 8,146,359.23 Depreciation 1,502,597.43 1,381,692.74 Amortization of computer software 220,329.56 408,298.27 Finance costs 8,799.00 27,068.00 Total expenditure 82,660,769.25 76,782,665.50 | Interest income | | 1,617,173.83 | 1,806,036.05 |
| EXPENDITURE Data system expenses 2,317,691.99 2,510,751.36 Staff costs 57,193,551.50 49,848,903.24 Business development expenses 13,178,547.11 14,459,592.66 Administrative expenses 8,239,252.66 8,146,359.23 Depreciation 1,502,597.43 1,381,692.74 Amortization of computer software 220,329.56 408,298.27 Finance costs 8,799.00 27,068.00 Total expenditure 82,660,769.25 76,782,665.50 | Other income | | 877,441.52 | 3,222,554.22 |
| Data system expenses 2,317,691.99 2,510,751.36 Staff costs 57,193,551.50 49,848,903.24 Business development expenses 13,178,547.11 14,459,592.66 Administrative expenses 8,239,252.66 8,146,359.23 Depreciation 1,502,597.43 1,381,692.74 Amortization of computer software 220,329.56 408,298.27 Finance costs 8,799.00 27,068.00 Total expenditure 82,660,769.25 76,782,665.50 | Total income | | 157,243,241.36 | 117,676,836.17 |
| Staff costs 57,193,551.50 49,848,903.24 Business development expenses 13,178,547.11 14,459,592.66 Administrative expenses 8,239,252.66 8,146,359.23 Depreciation 1,502,597.43 1,381,692.74 Amortization of computer software 220,329.56 408,298.27 Finance costs 8,799.00 27,068.00 Total expenditure 82,660,769.25 76,782,665.50 | EXPENDITURE | 11 | | |
| Business development expenses 13,178,547.11 14,459,592.66 Administrative expenses 8,239,252.66 8,146,359.23 Depreciation 1,502,597.43 1,381,692.74 Amortization of computer software 220,329.56 408,298.27 Finance costs 8,799.00 27,068.00 Total expenditure 82,660,769.25 76,782,665.50 | Data system expenses | | 2,317,691.99 | 2,510,751.36 |
| Administrative expenses 8,239,252.66 8,146,359.23 Depreciation 1,502,597.43 1,381,692.74 Amortization of computer software 220,329.56 408,298.27 Finance costs 8,799.00 27,068.00 Total expenditure 82,660,769.25 76,782,665.50 | Staff costs | | 57,193,551.50 | 49,848,903.24 |
| Depreciation 1,502,597.43 1,381,692.74 Amortization of computer software 220,329.56 408,298.27 Finance costs 8,799.00 27,068.00 Total expenditure 82,660,769.25 76,782,665.50 | Business development expenses | | 13,178,547.11 | 14,459,592.66 |
| Amortization of computer software 220,329.56 408,298.27 Finance costs 8,799.00 27,068.00 Total expenditure 82,660,769.25 76,782,665.50 | Administrative expenses | | 8,239,252.66 | 8,146,359.23 |
| Finance costs 8,799.00 27,068.00 Total expenditure 82,660,769.25 76,782,665.50 | Depreciation | | 1,502,597.43 | 1,381,692.74 |
| Total expenditure 82,660,769.25 76,782,665.50 | Amortization of computer software | | 220,329.56 | 408,298.27 |
| | Finance costs | | 8,799.00 | 27,068.00 |
| Income over (under) expenditure for the year 74,582,472.11 40,894,170.67 | Total expenditure | | 82,660,769.25 | 76,782,665.50 |
| | Income over (under) expenditure for the year | | 74,582,472.11 | 40,894,170.67 |

THE THAI BOND MARKET ASSOCIATION STATEMENTS OF CHANGES IN CAPITAL FUND FOR THE YEAR ENDED DECEMBER 31, 2014

| | Baht | | | |
|-------------------------------------|----------------|-----------------|----------------|----------------|
| | Donated fund | Initial capital | Accumulated | Total |
| | | fund | | |
| Note | | from | Fund | |
| | | members | | |
| Balance as at December 31, 2012 | 185,529,785.29 | 26,960,000.00 | 134,761,273.13 | 347,251,058.42 |
| Income over (under) expenditure | | | | |
| for the year 2013 | - | - | 40,894,170.67 | 40,894,170.67 |
| Initial capital fund from associate | - | 300,000.00 | - | 300,000.00 |
| member | | | | |
| Balance as at December 31, 2013 | 185,529,785.29 | 27,260,000.00 | 175,655,443.80 | 388,445,229.09 |
| Income over (under) expenditure | | | | |
| for the year 2014 | - | - | 74,582,472.11 | 74,582,472.11 |
| Initial capital fund from associate | - | 300,000.00 | - | 300,000.00 |
| member | | | | |
| Balance as at December 31, 2014 | 185,529,785.29 | 27,560,000.00 | 250,237,915.91 | 463,327,701.20 |

| | Baht | |
|---|-----------------|----------------|
| | 2014 | 2013 |
| <u>Cash flows from operating activities</u> : | | |
| Income over(under) expenditure for the year | 74,582,472.11 | 40,894,170.67 |
| Adjustment for : | | |
| Depreciation | 1,502,597.43 | 1,381,693.74 |
| Amortization of computer software | 220,329.56 | 304,919.40 |
| Loss on write-off of assets | 1,965.12 | 1,660.93 |
| Gain on disposal of assets | 125,527.98 | (5,099.00) |
| Expenses (income) for employee benefits | 6,608.50 | (28,432.36) |
| Earnings from investment in Private Fund | (36,866,998.74) | (6,078,908.73) |
| Interest income | (1,353,946.28) | (1,583,314.13) |
| Finance cost | 8,799.00 | 27,068.00 |
| Change in operating assets and liabilities | | |
| Current assets | 167,499.05 | 678,839.72 |
| Other non-current assets | 164,710.66 | (62,097.20) |
| Other payable | 589,390.17 | (761,898.09) |
| Accrued expenses | 1,625,002.83 | (50,812.97) |
| Other current liabilities | (722,418.40) | (1,693,443.29) |
| Deferred income | (1,611,000.00) | 2,827,916.66 |
| Deferred annual fees of registered debt securities | 9,566,823.29 | 3,646,327.80 |
| Net cash provided by (used in) operating activities | 48,007,362.28 | 39,498,591.15 |
| Demolition provisions paid | (271,600.00) | - |
| Employee benefit obligations paid | (306,240.00) | |
| Net cash provided by (used in) operating activities | 47,429,522.28 | 39,498,591.15 |

| Ð | ~ | h | + |
|-----------------------|-----|----|---|
| $\boldsymbol{\Gamma}$ | | 11 | 1 |
| _ | · · | | • |

| 2014 | 2013 |
|-----------------|--|
| | |
| | |
| (10,732,778.03) | (7,424,883.92) |
| (35,000,000,00) | (20,000,000,00) |
| (35,000,000.00) | (30,000,000.00) |
| (26.066.000.74) | (6,070,000,72) |
| (36,866,998.74) | (6,078,908.73) |
| 25 255 222 74 | 6 070 000 70 |
| 36,866,998.74 | 6,078,908.73 |
| | |
| 610,828.69 | 5,100.00 |
| | (10,732,778.03) (35,000,000.00) (36,866,998.74) 36,866,998.74 |

| Purchases of equipment | (3,204,228.09) | (1,008,324.65) |
|---|-----------------|-----------------|
| Intangible assets | (582,000.00) | (329,689.69) |
| Interest received | 1,451,221.55 | 1,447,130.67 |
| Net cash provided by (used in) investing activities | (47,456,955.88) | (37,310,667.59) |
| <u>Cash flows from financing activities</u> : | | |
| Initial capital fund from member | 300,000.00 | 300,000.00 |
| Net cash provided by (used in) financing activities | 300,000.00 | 300,000.00 |
| | | |
| Increase (decrease) in cash and cash equivalents, net | 272,566.40 | 2,487,923.56 |
| Cash and cash equivalents, beginning balance | 5,731,710.40 | 3,243,786.84 |
| Cash and cash equivalents, ending balance | 6,004,276.80 | 5,731,710.40 |
| | | |

1. GENERAL INFORMATION

(A) Legal status and address

The Thai Bond Market Association was established as a juristic entity on September 8, 2005, and granted the license by the SEC, registration number 4/2548, according to Articles 231 and 232 of the Securities and Exchange Commission Act B.E. (2535)

The address of its registered office is as follows

29 Vanissa Building 21st Floor, Soi Chidlom, Ploenchit Rd., Lumpini, Patumwan, Bangkok.

(B) Nature of the operation

The Thai Bond Market Association was established following the resolution of the committee in charge of the infrastructure of the bond market under the Domestic Bond Market Development Steering Committee, Ministry of Finance, as a securities business related association under Article 230 of the Securities and Exchange Commission Act B.E. 2535. The main functions of the Association are to serve as a Self-Regulatory Organization (SRO) and to be an information center for the Thai bond market. It also plays functional roles on market development.

Objectives of the Association are as follows:

- (1) To be Center of information of debt instrument market and to provide services of such information;
- (2) To promote and develop debt instrument market and to conduct debt instrument business;
- (3) To promote, develop and prescribe standard of procedures in conducting debt instrument business;
- (4) To supervise Members to comply with the rules and regulations, ethics and standard of procedures in the debt instrument market;
- (5) To promote and foster the research and education regarding debt instruments including providing professional views of the related subjects as well as to publicize and disseminate the information concerning the debt instrument market to the public;
 - (6) To promote the relationship and cooperation among Members;
- (7) To compromise and resolve the dispute over conducting the debt instrument business between Members or between Members and the third parties;
- (8) To carry out activities for public benefits or work on other activities to satisfy the Association's foregoing objectives. The foregoing objectives are all non-political related.

(C) Data of membership

As at December 31, 2014 and 2013 membership of the Association consists of:

Ordinary Member 49 members and 49 members, respectively

Extraordinary Member 2 member (Year 2014) and 2 members (Year 2013)

Associate Member 1 member (Year 2014)

2. SIGNIFICANT ACCOUNTING POLICIES

2.1 Basis for preparation of financial statements

The financial statements have been prepared in accordance with Thai Generally Accepted Accounting Principles under the Accounting Act of B.E. 2543 being those Thai Accounting Standards issued under the Accounting Profession Act B.E. 2547 by complying with the financial reporting standard for Non-Publicly accountable entities.

In addition, the Association has applied some financial reporting standards for Publicly Accountable Entities in the preparation of the financial statements as follows:

TAS 7 (revised 2012) Statement of Cash Flows

The financial statements have been prepared on a historical cost basis except where otherwise disclosed in the accounting policies.

The financial statements in Thai language are the official statutory financial statements of the Association. The financial statements in English language have been translated from such financial statements in Thai language.

2.2 Recognition of initial capital fund

Revenue from the membership admission fees is recognized in full as initial capital fund upon membership application.

2.3 Recognition of revenue and expenditure

Revenue from annual membership fees is recognized based on the membership period.

Revenue from admission fees from registering debt instrument is recognized in full upon its registration.

Revenue from annual fees of registered debt instrument is recognized based on the maturity and not exceeding seven years.

Revenue from data provision is recognized based on the service period.

Interest income is recognized on an accrual basis.

Support fund income from the Ministry of Finance for the project is recognized as follows:

- Support fund used for expenditure in the period is recognized as income when expenditure is incurred in the period.
- Support fund used for fixed assets and deferred expenditure are recorded as deferred income of support fund from the Ministry of Finance and recognized as income in proportion to depreciation and amortization of assets in the period.

Other income and expenditure are recognized on an accrual basis.

2.4 Deferred income

Deferred income is realized to income by the straight-line method throughout the period of the agreement.

2.5 Investment

Investment in debt securities and expected to be held to matuity, are accounted at amortized cost by the effective rate method.

The Association calculated cost of the securities by the weighted average cost method.

2.6 Investment in Private Fund

Investment in private fund is stated at the net asset value invested. Earnings from investment are recorded immediately as gain or loss in the statement of income and expenditure in that period.

Investment in private fund is an investment in trading securities and stated at fair value. The fair value of any listed equity securities are derived from the closing price of the Stock Exchange of Thailand, while the fair value of debt securities are calculated from the yield announced by The Thai Bond Market Association. The gain (loss) from investment valuation is recognized as unrealized gain (loss) and shown as earnings from investment in the current period.

Earnings from investment is recognized on an accrual basis as follows: Interest income is recognized on an accrual basis.

Dividend income is recognized on the date eligible to receive.

Realized gain or loss from sales of investment is recognized as revenue or expense at the selling date. Cost of investment sold is calculated by the weighted average method.

Management fee and other expenses are recognized on an accrual basis and recorded as deduction from earnings of the periods.

2.7 Equipment/Depreciation

Equipment are stated at cost accumulated depreciation and allowance on decline in value (if any).

Cost is initially recognized upon acquisition of assets along with other direct costs attributing to acquiring such assets in the condition ready to serve the objectives, including the costs of asset demolition, removal and restoration of the asset location, which are the obligations of the company (if any).

Depreciation of equipment is calculated by cost less residual value on the straight-line basis over the following estimated useful lives:

Furniture and fixtures 5 years
Office equipment 5 years
Vehicles 5 years

The Association has reviewed the residual value and useful life of the assets regularly.

The depreciation for each asset component is calculated on the separate components when each component has significant cost compared to the total cost of that asset.

Depreciation is included in determining income.

No depreciation is provided equipment under installation.

Equipment are written off at disposal. Gains or losses arising from sale or write-off of assets are recognized in the statement of income and expenditure.

2.8 Intangible assets

Intangible assets are stated at cost less accumulated amortization and allowance on decline in value (if any). Intangible assets are amortized in the statement of income and expenditure on a straight-line basis over their estimated useful lives from the date that they are available for use. The estimated useful lives are 5 years.

2.9 Using of Accounting Estimation

Preparation of financial statements in conformity with generally accepted accounting principles in Thailand requires management to make estimates and assumptions that affect the reported amounts of revenues, expenses, assets and liabilities and disclosure of contingent assets and liabilities. Actual results may differ from those estimates.

2.10 Employee benefits

Short-term employment benefits

The Association recognizes salary, wage, bonus and contributions to social security fund and provident fund as expenses when incurred.

Post-employment benefits (Defined contribution plans)

The Association and its employees have jointly established a provident fund. The fund is monthly contributed by employees and by the Association. The fund's assets are held in a separate trust fund and the Association's contributions are recognized as expenses when incurred.

Post-employment benefits (Defined benefit plans)

The Association has obligations in respect of the severance payments that it must pay to the employees upon retirement under the labor law and policy of the Association and other employee benefit plans (if any). The Association treats these severance payment obligations as a defined benefit plan and calculates post-employment benefits for employees who work for the Association until retirement.

The Association has opted to record immediately the entire amount of this liability as an adjustment accumulated fund as at January 1, 2011.

2.11 Income tax

The Thai Bond Market Association has been registered as a securities business related association with the Securities and Exchange Commission to be a juristic entity under Article 233 of the Securities and Exchange Commission Act B.E. 2535 whose nature does not interpret as "juristic company or partnership"

defined under article 39 of the Revenue Code. The Association is thus not enforced to pay corporate income tax.

2.12 Cash and cash equivalents

Cash and cash equivalents consist of cash in hand and deposits held at call at financial institutions.

3. CASH AND CASH EQUIVALENTS

Cash and cash equivalents consisted of:

| Baht | |
|--------------|---|
| 2014 | 2013 |
| 30,000.00 | 23,753.00 |
| 5,868,416.80 | 5,642,222.40 |
| 105,860.00 | 65,735.00 |
| 6,004,276.80 | 5,731,710.40 |
| | 2014 30,000.00 5,868,416.80 105,860.00 |

4. CURRENT INVESTMENTS

| | Interest rate | (%) | Baht | |
|---|---------------|-------------|---------------|---------------|
| | 2014 | 2013 | 2014 | 2013 |
| Fixed deposits at banks (3 - 12 months) | 1.10 - 3.50 | 1.70 - 3.25 | 45,002,142.91 | 38,032,592.43 |
| Mutual fund | 2.07 - 2.45 | 2.38 - 2.53 | 8,394,664.39 | 4,631,436.84 |
| Total | | | 53,396,807.30 | 42,664,029.27 |

5. INVESTMENT IN PRIVATE FUND

| | Baht | |
|--|----------------|----------------|
| | 2014 | 2013 |
| Investment in private fund - beginning balance | 287,000,000.00 | 257,000,000.00 |
| Add Investment during the year | 35,000,000.00 | 30,000,000.00 |
| | 322,000,000.00 | 287,000,000.00 |
| Accumulated earnings on investment - beginning | | |
| balance | 115,209,249.66 | 109,130,340.93 |
| Add Earnings from investment for the year | 36,866,998.74 | 6,078,908.73 |
| | 152,076,248.40 | 115,209,249.66 |
| Total investment in private fund | 474,076,248.40 | 402,209,249.66 |

As at December 31, 2014 investment in private fund separated by fund manager consisted of :

| | 2014 | | |
|--|----------------|----------------|----------------|
| | Tisco | KASSET | Total |
| Investment (at fair value) | | | |
| (Tisco : at cost of Baht 228,453,377.87) | | | |
| (KASSET: at cost of Baht 227,925,118.74) | | | |
| Deposits at financial institutions | 2,636,192.42 | 12,954,199.69 | 15,590,392.11 |
| Equity securities | 50,587,301.75 | 44,997,710.60 | 95,585,,012.35 |
| Bonds | 126,193,914.51 | 134,011,779.07 | 260,205,693.58 |
| Debentures | 55,637,873.98 | 45,591,346.57 | 101,229,220.55 |
| | 235,055,282.66 | 237,555,035.93 | 472,610,318.59 |
| Add Accrued interest income | 682,913.32 | 966,214.04 | 1,649,127.36 |
| Accounts receivable- sales of investments | 610,301.15 | - | 610,301.15 |
| and other | | | |
| Account receivable - other | 31,960.00 | 81,940.00 | 113,900.00 |
| <u>Less</u> Accrued expenses | (116,090.14) | (466,555.08) | (582,645.22) |
| Accounts payable – purchase of investments | (324,753.48) | | (324,753.48) |
| Net assets | 235,939,613.51 | 238,136,634.89 | 474,076,248.40 |
| Net assets: | | | |
| Fund brought forward include accumulated | | | |
| earnings/transfer | 219,871,112.38 | 182,338,137.28 | 402,209,249.66 |
| Contribution in the year | - | 35,000,000.00 | 35,000,000.00 |
| Earnings from investment for the year | 16,068,501.13 | 20,798,497.61 | 36,866,998.74 |
| Total | 235,939,613.51 | 238,136,634.89 | 474,076,248.40 |
| Earnings from investment for the year: | | | |
| Income from investment net after expense | 7,173,290.24 | 6,080,819.80 | 13,254,110.04 |
| Gain(loss) on sales of investment | 2,778,820.26 | 1,494,107.31 | 4,272,927.57 |
| Unrealized gain(loss) on securities | 6,116,390.63 | 13,223,570.50 | 19,339,961.13 |
| valuation | | | |
| Total | 16,068,501.13 | 20,798,497.61 | 36,866,998.74 |

As at December 31, 2013 investment in private fund separated by fund manager consisted of :

| | | 2013 | |
|--|----------------|----------------|-----------------|
| | Tisco | KASSET | Total |
| Investment (at fair value) | | | |
| (Tisco : at cost of Baht 218,175,401.74) | | | |
| (KASSET : at cost of Baht 177,281,798.70) | | | |
| Deposits at financial institutions | 3,012,910.96 | 9,177,375.35 | 12,190,286.31 |
| Equity securities | 41,482,867.00 | 19,102,057.50 | 60,584,924.50 |
| Bonds | 116,544,668.81 | 102,664,303.58 | 219,208,972.39 |
| Debentures | 57,620,469.13 | 42,980,779.64 | 100,601,248.77 |
| | 218,660,915.90 | 173,924,516.07 | 392,585,431.97 |
| Add Accrued interest income | 963,118.64 | 1,049,748.69 | 2,012,867.33 |
| Accounts receivable- sales of investments | 2,015,677.20 | 7,452,092.82 | 9,467,770.02 |
| and other | | | |
| <u>Less</u> Accrued expenses | (108,011.29) | (88,220.30) | (196,231.59) |
| Accounts payable – purchase of investments | (1,660,588.07) | | (1,660,588.07) |
| Net assets | 219,871,112.38 | 182,338,137.28 | 402,209,249.66 |
| Net assets: | | | |
| Fund brought forward include accumulated | | | |
| earnings/transfer | 185,405,709.14 | 180,724,631.79 | 366,130,340.93 |
| Contribution in the year | 30,000,000.00 | - | 30,000,000.00 |
| Earnings from investment for the year | 4,465,403.24 | 1,613,505.49 | 6,078,908.73 |
| Total | 219,871,112.38 | 182,338,137.28 | 402,209,249.66 |
| Earnings from investment for the year: | | | |
| Income from investment net after expense | 6,703,540.51 | 5,753,056.97 | 12,456,597.48 |
| Gain(loss) on sales of investment | 5,743,187.96 | 1,641,515.49 | 7,384,703.45 |
| Unrealized gain(loss) on securities | (7,981,325.23) | (5,781,066.97) | (13,762,392.20) |
| valuation | | | |
| Total | 4,465,403.24 | 1,613,505.49 | 6,078,908.73 |

6. EQUIPMENT

| | Baht | | | | |
|------------------------|---------------------|--------------|--------------|------------------|--|
| | Balance per book | Addition | Deduction | Balance per book | |
| | as at Dec. 31, 2013 | | | as at Dec. 31, | |
| | | | | 2014 | |
| At cost | | | | | |
| Office equipment | 3,646,536.62 | 33,988.18 | 123,098.84 | 3,557,425.96 | |
| Furniture and fixtures | 5,006,654.56 | - | 1,887,320.02 | 3,119,334.54 | |
| Computer equipment | 5,952,194.09 | 1,610,238.32 | - | 7,562,432.41 | |
| Vehicles | 1,530,900.00 | 1,610,000.00 | 1,530,900.00 | 1,610,000.00 | |
| Total | 16,136,285.27 | 3,254,226.50 | 3,541,318.86 | 15,849,192.91 | |
| Less Accumulated | | | | | |
| depreciation | | | | | |
| Office equipment | 3,333,669.73 | 124,839.24 | 121,275.62 | 3,337,233.35 | |
| Furniture and fixtures | 4,891,597.46 | 121,967.00 | 1,887,318.02 | 3,126,246.44 | |
| Computer equipment | 2,930,296.93 | 1,064,993.81 | - | 3,995,290.74 | |
| Vehicles | 667,877.08 | 190,937.28 | 744,544.92 | 114,269.44 | |
| Total | 11,823,441.20 | 1,502,737.33 | 2,753,138.56 | 10,573,039.97 | |
| Equipment - net | 4,312,844.07 | | | 5,276,152.94 | |

| | Baht | | | | |
|------------------------|------------------|--------------|------------|---------------------|--|
| | Balance per book | Addition | Deduction | Balance per book | |
| | as at Dec. 31, | | | as at Dec. 31, 2013 | |
| | 2012 | | | | |
| At cost | | | | | |
| Office equipment | 3,759,002.13 | 43,719.91 | 156,185.42 | 3,646,536.62 | |
| Furniture and fixtures | 5,045,057.03 | - | 38,402.47 | 5,006,654.56 | |
| Computer equipment | 5,502,160.26 | 964,604.74 | 514,570.91 | 5,952,194.09 | |
| Vehicles | 1,530,900.00 | - | | 1,530,900.00 | |
| Total | 15,837,119.42 | 1,008,324.65 | 709,158.80 | 16,136,285.27 | |
| Less Accumulated | | _ | | | |
| depreciation | | | | | |
| Office equipment | 3,355,179.36 | 133,017.86 | 154,527.49 | 3,333,669.73 | |
| Furniture and fixtures | 4,778,929.70 | 151,070.23 | 38,402.47 | 4,891,597.46 | |
| Computer equipment | 2,514,825.89 | 930,037.95 | 514,566.91 | 2,930,296.93 | |
| Vehicles | 500,309.38 | 167,567.70 | | 667,877.08 | |
| Total | 11,149,244.33 | 1,381,693.74 | 707,496.87 | 11,823,441.20 | |
| Equipment - net | 4,687,875.09 | | | 4,312,844.07 | |
| Depreciation 2014 | | | | 1,502,597.43 | |
| Depreciation 2013 | | | | 1,381,692.74 | |

As at December 31, 2014 and 2013, equipment of the Association were fully depreciated but still in use, amounting to a total cost of Baht 7.0 million and Baht 8.3 million, respectively.

7. EQUIPMENT SUPPORTED BY THE MINISTRY OF FINANCE

| | Baht | | | | |
|-------------------------------|---------------|----------|--------------|------------------|--|
| | Balance per | Addition | Deduction | Balance per book | |
| | book as at | | | as at | |
| | Dec. 31, 2013 | | | Dec. 31, 2014 | |
| At cost | | | | | |
| Office equipment | 664,796.10 | - | - | 664,796.10 | |
| Furniture and fixtures | 1,521,332.68 | - | 514,800.00 | 1,006,532.68 | |
| Computer equipment | 15,950,172.60 | | 594,748.80 | 15,355,423.80 | |
| Total | 18,136,301.38 | | 1,109,548.80 | 17,026,752.58 | |
| Less Accumulated depreciation | | | | | |
| Office equipment | 664,796.10 | - | - | 664,796.10 | |
| Furniture and fixtures | 1,521,332.68 | - | 514,800.00 | 1,006,532.68 | |
| Computer equipment | 15,950,172.60 | | 594,748.80 | 15,355,423.80 | |
| Total | 18,136,301.38 | | 1,109,548.80 | 17,026,752.58 | |
| Equipment - net | | | | | |

| | Baht | | | | |
|-------------------------------|---------------|----------|------------|------------------|--|
| | Balance per | Addition | Deduction | Balance per book | |
| | book as at | | | as at | |
| | Dec. 31, 2012 | | | Dec. 31, 2013 | |
| At cost | | | | | |
| Office equipment | 664,796.10 | - | - | 664,796.10 | |
| Furniture and fixtures | 1,521,332.68 | - | - | 1,521,332.68 | |
| Computer equipment | 16,151,129.30 | | 200,956.70 | 15,950,172.60 | |
| Total | 18,337,258.08 | | 200,956.70 | 18,136,301.38 | |
| Less Accumulated depreciation | | | | | |
| Office equipment | 664,796.10 | - | - | 664,796.10 | |
| Furniture and fixtures | 1,521,332.68 | - | - | 1,521,332.68 | |
| Computer equipment | 16,151,129.30 | | 200,956.70 | 15,950,172.60 | |
| Total | 18,337,258.08 | | 200,956.70 | 18,136,301.38 | |
| Equipment - net | | | | - | |
| Depreciation 2014 | | | | | |
| Depreciation 2013 | | | | - | |

As at December 31, 2014 and 2013, equipment supported by the ministry of finance of the Association were fully depreciated but still in use, amounting to a total cost of Baht 17.0 million and Baht 18.1 million, respectively.

8. INTANGIBLE ASSETS

| | | | Baht | | |
|-------------------------------|---------------|------------|-----------|-------------|------------------|
| | Balance per | Addition | Deduction | Transfer in | Balance per book |
| | book as at | | | (Transfer | as at |
| | Dec. 31, 2013 | | | out) | Dec. 31, 2014 |
| At cost | | | | | |
| Computer software | 9,848,956.76 | 582,000.00 | - | 33,000.00 | 10,463,956.76 |
| Computer software in | 33,000.00 | - | - | (33,000.00) | - |
| progress | | | | | |
| Total | 9,881,956.76 | 582,000.00 | | | 10,463,956.76 |
| Less Accumulated amortization | r | | | | |
| Computer software | 9,269,183.84 | 220,329.56 | | | 9,489,513.40 |
| Computer software - net | 612,772.92 | | | | 974,443.36 |
| | | | | | |

| | | | Baht | | |
|-------------------------------|---------------|------------|-----------|-------------|------------------|
| | Balance per | Addition | Deduction | Transfer in | Balance per book |
| | book as at | | | (Transfer | as at |
| | Dec. 31, 2012 | | | out) | Dec. 31, 2013 |
| At cost | | | | | |
| Computer software | 9,552,267.07 | 296,689.69 | - | - | 9,848,956.76 |
| Computer software in | - | 33,000.00 | - | - | 33,000.00 |
| progress | | | | | |
| Total | 9,552,267.07 | 329,689.69 | | <u>-</u> | 9,881,956.76 |
| Less Accumulated amortization | n | | | | |
| Computer software | 8,964,264.44 | 304,919.40 | | <u>-</u> | 9,269,183.84 |
| Computer software - net | 588,002.63 | | | | 612,772.92 |
| Software amortization 2014 | | | | | 220,329.56 |
| Software amortization 2013 | | | | | 293,977.15 |

As at December 31, 2014 and 2013, intangible assets of the Association were fully amortization but still in use, amounting to a total cost of Baht 8.9 million and Baht 4.7 million, respectively.

9. INTANGIBLE ASSETS SUPPORTED BY THE MINISTRY OF FINANCE

| | | | Baht | | |
|-------------------------------|------------------|------------|-----------|----------------|---------------|
| | Balance per book | Addition | Deduction | Transfer in | Balance per |
| | as at | | | (Transfer out) | book as at |
| | Dec. 31, 2013 | | | | Dec. 31, 2014 |
| At cost | | | | | |
| Computer software | 51,311,894.08 | | | | 51,311,894.08 |
| Total | 51,311,894.08 | | | | 51,311,894.08 |
| Less Accumulated amortization | | | | | |
| Computer software | 51,311,894.08 | | | | 51,311,894.08 |
| Computer software - net | | | | | |
| | | | | | |
| | | | Baht | | |
| | Balance per book | Addition | Deduction | Transfer in | Balance per |
| | as at | | | (Transfer out) | book as at |
| | Dec. 31, 2012 | | | | Dec. 31, 2013 |
| At cost | | | | | |
| Computer software | 51,311,894.08 | | | | 51,311,894.08 |
| Total | 51,311,894.08 | | | | 51,311,894.08 |
| Less Accumulated amortization | | | | | |
| Computer software | 51,208,515.21 | 103,378.87 | | | 51,311,894.08 |
| Computer software - net | 103,378.87 | | | | |
| Software amortization 2014 | | | | | - |
| Software amortization 2013 | | | | | 103,378.87 |
| | | | | | |

As at December 31, 2014 and 2013, intangible assets supported by the ministry of finance of the Association were fully amortization but still in use, amounting to a total cost of Baht 46.4 million and Baht 51.3 million, respectively.

10. DEFERRED INCOME

Deferred income consisted of:

| | Baht | |
|--|--------------|--------------|
| | 2014 | 2013 |
| Membership fees of data system - iBond | 2,735,500.00 | 3,252,500.00 |
| Membership fees of data system - iRisk | 955,000.00 | 955,000.00 |
| Other | 355,083.33 | 1,449,083.33 |
| Total | 4,045,583.33 | 5,656,583.33 |

11. SUPPORT FUND FROM THE MINISTRY OF FINANCE

In the year 2004, the Securities and Exchange Commission had applied for financial support from the Ministry of Finance through the Public Debt Management Office to The Thai Bond Dealing Centre for the Project "Creation of a Self-Regulatory Organization and Information Center for the Thai Bond Market" to which the conclusion was reached by the Cabinet on October 12, 2004 approving support fund under the 2004 budget of additional expenses, central budget, for the expense of enhancing national competitiveness and sustainable development in the amount of Baht 170 million for a period of 3 years (October 12, 2004 - October 11, 2007).

The Association has received support fund from the Ministry of Finance amount of Baht 170 million for the operating period from October 12, 2004 to October 11, 2007. As at the close date of project, the remain cash balance of Baht 5,311,728.93 was sent back to the Ministry of Finance on October 2007, so that total support fund from the Ministry of Finance was Baht 164,688,271.07.

However, the account of deferred income of support fund from Ministry of Finance and support fund income are shown throughout the period of depreciation and amortization of assets supported by the fund over the useful life of those assets.

As at 31 December 2014 and 2013, details of the operation of the Project to create a self-regulatory organization and information center for the Thai bond market are presented as follows:-

| | Baht | | |
|---|----------------|----------------|--|
| | 2014 | 2013 | |
| Total support fund from the Ministry of Finance | 164,688,271.07 | 164,688,271.07 | |
| Used as expenditure during the year (include depreciation | _ | | |
| and amortization) | | | |
| In 2005 used by The Thai Bond Dealing Centre | 7,457,431.79 | 7,457,431.79 | |
| In 2006 used by The Thai Bond Market Association | 29,961,465.23 | 29,961,465.23 | |
| In 2007 used by The Thai Bond Market Association | 44,809,008.92 | 44,809,008.92 | |
| In 2008 used by The Thai Bond Market Association | 17,575,177.73 | 17,575,177.73 | |
| In 2009 used by The Thai Bond Market Association | 17,575,420.59 | 17,575,420.59 | |
| In 2010 used by The Thai Bond Market Association | 15,814,563.58 | 15,814,563.58 | |
| In 2011 used by The Thai Bond Market Association | 20,505,224.38 | 20,505,224.38 | |
| In 2012 used by The Thai Bond Market Association | 10,886,599.98 | 10,886,599.98 | |
| In 2013 used by The Thai Bond Market Association | 103,378.87 | 103,378.87 | |
| | 164,688,271.07 | 164,688,271.07 | |

| | Baht | | |
|---|------|--------------|--|
| | 2014 | 2013 | |
| Used as fixed assets and prepaid expenses (Stated as deferred | | | |
| income of support fund from the Ministry of Finance) | | | |
| Intangible assets (computer software) - net | | - | |
| | | | |

Support fund income from the Ministry of Finance for the year 2013 of Baht 103,378.87, shown as income is equal to expenditure for the year 2013 and consisted of:

| | Baht | | |
|---|------|------------|--|
| | 2014 | 2013 | |
| Support fund used for expenditure and classified by type of | | | |
| expenditure: | | | |
| Amortization of computer software | | 103,378.87 | |
| Total expenditure of the project for the year | - | 103,378.87 | |
| | | | |

As for the support fund from the Ministry of Finance, the Thai Bond Market Association separated the account recording system for the project from its normal recording as specified in the memorandum of agreement between the Public Debt Management Office, Ministry of Finance, Securities and Exchange Commission, and The Thai Bond Market Association dated February 20, 2006. The Association must completely follow the stipulation in the memorandum of agreement to be entitled to receive the above support fund.

12. Employee benefit obligations

The details of employee benefit obligations for the year ended December 31, 2014 and 2013 are shown as follows:

| | Baht |
|--|--------------|
| Employee benefit obligations as at January 1, 2013 | 375,654.88 |
| Current service costs (Decrease) | (28,432.36) |
| Employee benefit obligations as at December 31, 2013 | 347,222.52 |
| Current service costs (Decrease) | 6,608.50 |
| Employee benefit paid in the year | (306,240.00) |
| Employee benefit obligations as at December 31, 2014 | 47,591.02 |

The expenditure recognized in the statement of income and expenditure for the year ended December 31, 2014 amounted to Baht 6,608.50, and the income recognized in the statement of income and expenditure for the year ended December 31, 2013 amounted to Baht 28,432.36.

13. COMMITMENTS OF LONG-TERM LEASE AGREEMENT

As at December 31, 2014 the Association has commitments of long-term lease agreement as follows:-

Office rental agreement on 21 Floor of Vanissa Building with Piyanarongvit Co.,Ltd. is for a period of 3 years from March 1, 2012 to February 28, 2015 with commitment to pay yearly rental charges and common utility charge of Baht 2.88 million per annum.

As at December 31, 2014 the Association has commitment under the agreements for the rental charges and common utility charge as follows:-

| | Million Baht |
|-----------------------------|--------------|
| Payable within: | |
| 1 year | 0.48 |
| More than 1 year to 5 years | - |

14. AGREEMENTS OF PRIVATE FUND MANAGEMENT

- 14.1 TISCO Asset Management Co., Ltd. is appointed the fund manager under the agreement made on March 7, 2006. Later, on March 1, 2011, the Association had entered into a new private fund management contract. Both agreements have a term of 1 year and agreement term will be automatically extended for 1 year at a time. The said company has the right, duty and responsibility to manage the private fund and conform to the details laid down within this agreement as well as to receive management fee at the rate as stipulated in the agreement.
- 14.2 Kasikorn Asset Management Co., Ltd. is appointed the fund manager under the agreement made on February 22, 2011. The agreement is effective from the date of the contract and ending on December 31, 2011 and the agreement term will be automatically extended for 1 year at a time. The said company has the right, duty and responsibility to manage the private fund and conform to the details laid down within this agreement as well as to receive management fee at the rate as stipulated in the agreement.

15. PROVIDENT FUND

The Association has established a provident fund for its employees. Such fund is monthly contributed by both the employees and the Association at the rates specified in the provident fund regulations.

The fund is managed by MFC Asset Management Plc.

During the year 2014, Baht 2.4 million has been contributed to the fund by the Association. (year 2013, Baht 2.3 million)

16. CONTINGENT LIABILITIES

The Association has the contingent liabilities and the lawsuits as follows:

(1) In the year 2011, the Association was sued by the contractor in accordance with the agreement with the Association on the termination without paying the compensation payment and other damages based on the prosecution value at the amount of Baht 29.5 million. The Central Labor Court dismissed the case and the plaintiff had appealed to the Supreme Court in January 2012. As at December 31, 2014, the case is under consideration of the Supreme Court.

(2) In the year 2011, the Association filed the lawsuit against a former executive of the Association in the case of violation and breach of contract at the amount of Baht 19.5 million. The Central Labor Court of First Instance dismissed the case and the Association was filed an appeal to the Supreme Court. As at December 31, 2014, the case is under consideration of the Supreme Court.

17. APPROVAL OF FINANCIAL STATEMENTS

These financial statements have been approved for issue by the Board of Directors on March 19, 2015.